

## RISK ASSESSMENTS 11

# 5-(2-Aminopropyl)indole (5-IT)

Report on the risk assessment of 5-(2-aminopropyl)indole in the framework of the Council Decision on new psychoactive substances

### **About this series**

EMCDDA Risk Assessments are publications examining the health and social risks of individual new psychoactive substances.

The Risk Assessment Report consists of an analysis of the scientific and law enforcement information available on the new psychoactive substance under scrutiny and the implications of placing it under control. It is the outcome of a meeting convened under the auspices of the EMCDDA Scientific Committee.

This process is part of a three-step procedure involving information exchange/early warning, risk assessment and decision-making in the framework of the Council Decision 2005/387/JHA.

### Contents

- 3 Foreword
- 5 Introduction
- 7 EMCDDA actions on monitoring and responding to new drugs
- 8 EMCDDA-Europol Joint Report on 5-(2-aminopropyl)indole: a summary
- 9 Risk Assessment Report of a new psychoactive substance: 5-(2-aminopropyl)indole
- 17 Annex 1: Technical report on 5-(2-aminopropyl)indole
- 37 Annex 2: Study examining the inhibition of human monoamine oxidase (MAO) by the new psychoactive substance 5-(2-aminopropyl)indole (5-IT)
- 44 Council Implementing Decision 2013/496/EU on subjecting 5-(2-aminopropyl)indole to control measures
- 47 Abbreviations
- 48 Participants of the risk assessment meeting

### Acknowledgements

The EMCDDA would like to thank the following for their contribution in producing this publication:

- the members of the extended Scientific Committee of the EMCDDA; the advisers to the Scientific Committee and the invited external experts who took part in the risk assessment meeting;
- the Early-warning system correspondents of the Reitox national focal points (NFPs);
- the services within each Member State that collected the raw data for the risk assessment;
- Europol, the European Medicines Agency (EMA) and the European Commission;
- Dr Simon Elliott and Dr Simon Brandt for preparing the technical review on the pharmacotoxicological, sociological and criminological evidence and public health risks of 5-(2-aminopropyl)indole;
- Dr Tomás Herraiz and Dr Simon Brandt for conducting the *in vitro* study examining the inhibition of human monoamine oxidase (MAO) by 5-(2-aminopropyl)indole;
- EMCDDA colleagues: Paul Griffiths, Anabela Almeida and Katarzyna Natoniewska, who edited and managed the production of the publication.

**EMCDDA project leaders:** Roumen Sedefov, Andrew Cunningham, Michael Evans-Brown, Ana Gallegos

### Foreword

It is with great pleasure that I present this comprehensive publication, which contains the data and findings of the risk assessment on the new psychoactive substance, 5-(2-aminopropyl)indole, that was conducted by the Scientific Committee of the EMCDDA.

Concerns over the availability and use of this stimulant drug in the European Union led to an assessment of the health and social risks posed by the substance, and, consequently, its control across the EU Member States. The decision of the Council of the European Union to control 5-(2-aminopropyl)indole, on the initiative of the European Commission, marks the final stage in the three-step process set up by Council Decision 2005/387/JHA on the information exchange, risk assessment and control of new psychoactive substances, which allows the European Union to respond to potentially threatening new psychoactive substances.

Only a few years ago, 'new drugs' such as 5-(2-aminopropyl)indole were generally regarded as being of limited significance to drug policy. The continued growth of this market — particularly the 'legal highs' phenomenon — has seen the issue develop into an increasingly complex policy challenge that is now of major international concern. This growth has been driven partly by entrepreneurs who have exploited gaps in drug regulation and fuelled by the increasingly globalised and interconnected world in which we live. The ability to search the online back catalogue of pharmaceutical and medical research literature in order to identify substances whose psychoactive potential may make them attractive, get them bulk produced by commercial chemical companies based in China and India, rapidly distribute them across the globe using courier services, and then sell them on an open 'legal highs' market — in head shops, convenience stores, fuelling stations, and the Internet — is now beginning to have an impact on local, national, regional and international drug markets. These developments have led to the unprecedented rise in the number, type and availability of new drugs both in Europe and increasingly elsewhere.

In many ways 5-(2-aminopropyl)indole serves as a useful case study of these developments and highlights the essential role and interconnected way that multidisciplinary early-warning systems at the national and EU level ensure that stakeholders have access to timely evidence-based and authoritative information on new drugs and trends in their use, helping to ensure a rapid and appropriate response to individual and public health needs.

Information on toxicity — particularly non-fatal intoxications and deaths — plays a crucial role in identifying, understanding and monitoring the health and social harms caused by new psychoactive substances. 5-(2-Aminopropyl)indole was a 'new drug', in fact a very new drug. Within a few months of apparently being sold for the first time on the 'legal highs' market, including through online shops, deaths associated with its use were being reported, ultimately reaching 24 at the time of the risk assessment. Here the EU early-warning system played a key role in the response to this substance by ensuring information was disseminated to forensic chemistry and toxicology laboratories so that they could identify the substance unambiguously as well as the early identification — *and reporting* — of non-fatal intoxications and deaths associated with the substance. Indeed, strengthening the toxicovigilance component of the EU early-warning system is likely to repay substantial dividends both at the national and EU level in terms of allowing the active and systematic detection, assessment, understanding, monitoring, minimisation and prevention of toxicity caused by new drugs.

I would like to acknowledge the contribution and thank the members of the extended Scientific Committee of the EMCDDA, the EU Member States experts, the European Commission, Europol, the European Medicines Agency and the EMCDDA who participated in the formal risk assessment meeting, which took place on 11 April 2013 at the EMCDDA in Lisbon. The resulting report is a valuable contribution at the European level, which gives clear support to political decision making. As ever, none of this would have been possible without the excellent work undertaken by the networks of the EMCDDA, Europol and the European Medicines Agencies — the Reitox national focal points, Europol national units, and the national competent authorities responsible for the regulation of medicinal products — who, as ever, played an essential role in collecting and providing national data, thus ensuring a truly multidisciplinary effort.

#### Wolfgang Götz

Director, EMCDDA

### Introduction

The huge growth of the 'legal highs' phenomenon over the past few years that followed the appearance of BZP and mephedrone has taken many in the drug field by surprise. Since 2010 more than 200 new psychoactive substances, most of which are sold as 'legal highs', have been notified to the EU early-warning system. This coupled to their growing diversity, availability and use presents a significant challenge for public health and the related policy responses in Europe. Essential to responding to this challenge are the risk assessments conducted by the Scientific Committee of the EMCDDA which continue to play a vital role in providing evidence-based analysis to decision makers in the European Union and Member States. These, in turn, are underpinned by information provided by the EU early-warning system.

Within the space of a few months the Scientific Committee has conducted risk assessments on two very different new psychoactive substances — 4-methylamphetamine and 5-(2-aminopropyl)indole — both of which are associated with serious acute toxicity including deaths. However, while in the case of 4-methylamphetamine some analogies could be drawn with amphetamine, the risk assessment of 5-(2-aminopropyl)indole was particularly difficult given the lack of previous experience with such a type of substance and the short time period between its emergence and reports of deaths associated with its use.

The case of 5-(2-aminopropyl)indole highlights once again the important role that the EU early-warning system plays in Europe. Critical here was its ability to detect signals of harm and disseminate emerging information on the drug. This included analytical data that allowed forensic and toxicology laboratories to distinguish between 5-(2-aminopropyl) indole and  $\alpha$ -methyltryptamine as well as information related to acute toxicity and deaths. In a little over eight months from when the substance appears to have first been sold, more than 20 deaths had been reported in four Member States.

For many new psychoactive substances that have emerged on the European drug market, little is known about their pharmacology and toxicology. This information is required in order to assess the properties of a drug, including its mechanism of action, potential for acute and chronic toxicity, as well as abuse liability and dependence-producing potential. I am pleased to note that for this risk assessment, the EMCDDA made it possible to conduct a study that examined the *in vitro* effects of 5-(2-aminopropyl)indole on monoamine oxidase inhibition, thus furthering our understanding of the pharmacology and toxicology of this drug. The importance of undertaking such studies in order to support the risk assessment process conducted by the Scientific Committee is clear.

The absence of information and research findings has been a challenge for all risk assessments conducted by the Scientific Committee. Therefore, the risk assessment conclusions are inevitably based on partial knowledge and, consequently, are tentative. Many of the questions posed by the lack of evidence on the health and social effect of 5-(2-aminopropyl)indole could be answered by further research. Areas where additional information would be useful include studies on: receptor binding and functional activity; metabolic pathways; behavioural effects; clinical patterns of acute and chronic toxicity in humans; potential interactions with other substances (in particular those that affect the monoaminergic system); the dependence and abuse potential; and the social risks associated with its use. In addition to that both intended and unintended consequences of a decision to control 5-(2-aminopropyl)indole should be considered, as outlined in the present report.

Despite the challenges, the risk assessment exercise under Council Decision 2005/387/ JHA remains a unique element of the European action on new drugs and constitutes an important instrument to support decision-making at the level of the European Union. It can also be viewed as a useful mechanism to provide added value and support to national efforts in this area, and may serve as a good example of an evidence-based approach to sensitive policy issues.

Finally, I would like to thank all our colleagues from the extended Scientific Committee for sharing their knowledge and insights that contributed to a stimulating and productive discussion. Also, I would like to express my appreciation to the external experts and to the EMCDDA staff who worked hard before, during, and after the meeting to prepare and finalise the reports. I hope that these combined efforts will be appreciated by those to whom this report is addressed.

#### Dr Marina Davoli

Chair of the Scientific Committee of the EMCDDA

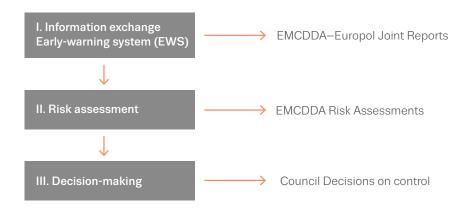
### EMCDDA actions on monitoring and responding to new drugs

The EMCDDA has been assigned a key role in the detection and assessment of new drugs in the European Union under the terms of a Council Decision 2005/387/JHA on the information exchange, risk-assessment and control of new psychoactive substances. It establishes a mechanism for the rapid exchange of information on new psychoactive substances and provides for an assessment of the risks associated with them in order to permit the measures applicable in the Member States for the control of narcotic and psychotropic substances to be applied also to new psychoactive substances.

The three-step process involves information exchange/early warning, risk assessment and decision-making (see below). More detailed information can be found in the section 'Action on new drugs' of the EMCDDA's website:

www.emcdda.europa.eu/activities/action-on-new-drugs

## Council Decision 2005/387/JHA of 10 May 2005 on the information exchange, risk-assessment and control of new psychoactive substances



## **EMCDDA**–Europol Joint Report on 5-(2-aminopropyl)indole: a summary

#### EMCDDA-Europol Joint Report on a new psychoactive substance: 5-(2-aminopropyl)indole — in accordance with Article 5 of Council Decision 2005/387/JHA on the information exchange, risk assessment and control of new psychoactive substances

At the end of September 2012, the EMCDDA and Europol examined the available information on a new psychoactive substance, 5-(2-aminopropyl)indole, through a joint assessment based upon the following criteria: (1) the amount of the material seized; (2) evidence of organised crime involvement; (3) evidence of international trafficking; (4) analogy with better-studied compounds; (5) evidence of the potential for further (rapid) spread; and (6) evidence of cases of serious intoxication or fatalities.

The EMCDDA and Europol agreed that the information available on 5-(2-aminopropyl) indole satisfies the above criteria. The two organisations therefore concluded that sufficient information has been accumulated to merit the production of a Joint Report on 5-(2-aminopropyl)indole as stipulated by Article 5.1 of the Decision. Accordingly, the Reitox NFPs, the Europol National Units (ENUs), the EMA and the World Health Organization (WHO) were formally asked to provide the relevant information within six weeks from the date of the request, i.e. by 14 November 2012.

The resulting Joint Report on 5-(2-aminopropyl)indole was submitted to the Council, the Commission and the EMA on 13 December 2012. The report concluded that the health and social risks, caused by the use of, the manufacture of, and traffic in 5-(2-aminopropyl) indole, as well as the involvement of organised crime and possible consequences of control measures, could be thoroughly assessed through a risk assessment procedure as foreseen by Article 6 of Council Decision 2005/387/JHA.

The full text of the Joint Report can be found at:

www.emcdda.europa.eu/publications/joint-reports/5-IT

## Risk Assessment Report of a new psychoactive substance: 5-(2-aminopropyl)indole (5-IT)

### Introduction

This Risk Assessment Report presents the summary findings and the conclusions of the risk assessment carried out by the extended Scientific Committee of the European Monitoring Centre for Drugs and Drug Addiction (EMCDDA) on the new psychoactive substance 5-(2-aminopropyl)indole. The report has been prepared and drafted in accordance with the conceptual framework and the procedure set out in the Risk assessment of new psychoactive substances: Operating guidelines (1). It is written as a stand-alone document that presents a summary of the information considered during the detailed analysis of the scientific and law enforcement data available at this time. The conclusion section of the report summarises the main issues addressed and reflects the opinions held by the members of the Committee. A more detailed Technical report on 5-(2-aminopropyl)indole is annexed to this report (Annex 1).

The risk assessment has been undertaken in compliance with Article 6 of Council Decision 2005/387/JHA of 10 May 2005 on the information exchange, risk assessment and control of new psychoactive substances (<sup>2</sup>) (the 'Council Decision'). The Council Decision establishes a mechanism for the rapid exchange of information on new psychoactive substances that may pose public health and social threats, including the involvement of organised crime. Thus, it allows the institutions of the European Union and the Member States to act on all new narcotic and psychotropic substances (<sup>3</sup>) that appear on the European Union drug market. The Council Decision also provides for an assessment of the risks associated with these new psychoactive substances so that, if necessary, control measures can be applied for narcotic and psychotropic substances in the Member States (<sup>4</sup>).

There is information that suggests that the new psychoactive substance 5-(2-aminopropyl)indole first appeared on the drug market in Europe in late 2011. It was formally notified to the EU early-warning system for the first time in June 2012. It has been associated with fatalities and non-fatal intoxications in four Member States. In response to this, and in compliance with the provisions of Article 5 of the Council Decision, on 12 December 2012, the EMCDDA and Europol submitted to the Council, the Commission and the European Medicines Agency (EMA) a Joint Report on the new psychoactive substance 5-(2-aminopropyl)indole (5). Taking into account the conclusion of the Joint Report and in accordance with Article 6 of the Council Decision, on 24 January 2013 the Council formally requested that 'the risk assessment should be carried out by the extended Scientific Committee of the EMCDDA and be submitted to the Commission and the Council within twelve weeks from the date of this notification'.

In accordance with Article 6.2, the meeting to assess the risks of 5-(2-aminopropyl)indole was convened under the auspices of the Scientific Committee of the EMCDDA with the participation of three additional experts designated by the Director of the EMCDDA, acting on the advice of the Chairperson of the Scientific Committee, chosen from a panel proposed by Member States and approved by the Management Board of the EMCDDA. The additional experts were from scientific fields that were either not represented or not sufficiently represented on the Scientific Committee, and whose contribution was necessary for a balanced and adequate assessment of the possible risks of 5-(2-aminopropyl)indole, including health and social risks. Furthermore, one expert from the Commission, one expert from Europol and one expert from the EMA participated in the

<sup>(</sup>I) EMCDDA (2010), Risk assessment of new psychoactive substances: Operating guidelines, Publications Office of the European Union, Luxembourg. Available at: www.emcdda.europa.eu/html.cfm/ index100978EN.html

<sup>(2)</sup> OJ L 127, 20.5.2005, p. 32.

<sup>(3)</sup> According to the definition provided by the Council Decision, a 'new psychoactive substance' means a new narcotic drug or a new psychotropic drug in pure form or in a preparation; 'new narcotic drug' means a substance in pure form or in a preparation that has not been scheduled under the 1961 United Nations Single Convention on Narcotic Drugs, and that may pose a threat to public health comparable to the substances listed in Schedule I, II or IV; 'new psychotropic drug' means a substance on preparation that has not been scheduled under the 1971 United Nations Convention on Psychotropic Substances, and that may pose a threat to public health comparable to the substances listed II United Nations

<sup>(4)</sup> In compliance with the provisions of the 1961 United Nations Single Convention on Narcotic Drugs and the 1971 United Nations Convention on Psychotropic Substances.

<sup>(5)</sup> EMCDDA and Europol (2012), EMCDDA-Europol Joint Report on a new psychoactive substance, 5-(2-aminopropyl)indole, EMCDDA, Lisbon. Available at: www.emcdda.europa.eu/publications/joint-reports/5-IT

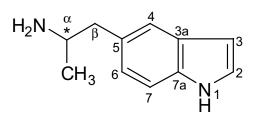
risk assessment. The meeting took place on 11 April 2013 at the EMCDDA in Lisbon. The risk assessment was carried out on the basis of information provided to the Scientific Committee by the Member States, the EMCDDA, Europol and the EMA. A list of the extended Scientific Committee and of the participants attending the risk assessment meeting is included at the end of this publication.

For the risk assessment, the extended Scientific Committee considered the following information resources:

- (i) Technical report on 5-(2-aminopropyl)indole;
- (ii) Study examining the inhibition of human monoamine oxidase (MAO) by the new psychoactive substance 5-(2-aminopropyl)indole (5-IT) (<sup>6</sup>);
- (iii) EMCDDA-Europol Joint Report on a new psychoactive substance 5-(2-aminopropyl)indole;
- (iv) Scientific articles, official reports, grey literature and Internet drug user discussion forums;
- (v) Risk assessment of new psychoactive substances: Operating guidelines; and,
- (vi) Council Decision 2005/387/JHA of 10 May 2005 on the information exchange, risk assessment and control of new psychoactive substances.

### Physical and chemical description of 5-(2-aminopropyl)indole and its mechanisms of action, including its medical value

5-(2-Aminopropyl)indole is a synthetic derivative of indole substituted at the phenyl side of the indole ring system (position 5). It is a positional isomer of alphamethyltryptamine (AMT), which belongs to the tryptamine family, many of which have hallucinogenic and other psychoactive effects in humans. 5-(2-Aminopropyl)indole also contains the sub-structure of alpha-methylphenethylamine and therefore it could be considered to be a ring-substituted phenethylamine, many of which are stimulants. In addition, 5-(2-aminopropyl)indole is structurally similar to the aminopropylbenzofurans, specifically 5-APB (5-(2-aminopropyl)benzofuran). Despite the structural similarities of 5-IT to AMT, 5-APB and phenethylamines such as MDA, it is difficult to predict the pharmacological profile of 5-IT based on a comparison with these other substances due to potential differences in mechanisms of action. Limited data



Molecular formula:  $C_{11}H_{12}N_2$ Molecular weight: 174.24 g/mol (base) Monoisotopic mass: 174.1157 Da

suggests that 5-(2-aminopropyl)indole has stimulant effects and possible hallucinogenic effects.

The systematic (International Union of Pure and Applied Chemistry, IUPAC) name of 5-(2-aminopropyl)indole is 1-(1H-indol-5-yl)propan-2-amine. Other names are used and are listed in Annex 1. A common abbreviation used for 5-(2-aminopropyl)indole is 5-IT. Hereinafter, this abbreviation will be used interchangeably with 5-(2-aminopropyl)indole.

The molecular structure, molecular formula and molecular weight, as well as the monoisotopic mass are shown below. Aside from AMT (at position 3-) and *N*-methyltryptamine (NMT), there are four other possible isomers where the 2-aminopropyl chain is attached at positions 2-, 4-, 6- and 7-respectively. The asterisk indicates the asymmetric carbon.

The free base form of 5-IT has been described to form skewed prisms. The bioxalate salt form has also been documented. The forms of 5-IT detected in seizures made from the drug market are not known (<sup>7</sup>). Nuclear magnetic resonance (NMR) data from two samples test-purchased from Internet retailers selling the substance to consumers were found to be consistent with the succinate form. Furthermore, 5-IT contains an asymmetric carbon and, as such, two enantiomers are possible. Information on the enantiomeric forms present on the market is not available. No data are available on the purity of 5-IT from the seizures or test purchases.

5-(2-Aminopropyl)indole has predominantly been seized as powders and tablets, and in one instance in capsules. One seizure related to tablets sold as a 'legal high' product labelled 'Benzo Fury' which also displayed an image of the chemical structure of 5-APB (5-(2-aminopropyl)benzofuran). It should be noted that chemical analysis has found that products labelled as 'Benzo Fury' may contain different new psychoactive substances (see Annex 1). 'Benzo Fury' products

<sup>(6)</sup> EMCDDA-commissioned study undertaken by Instituto de Ciencia y Tecnología de Alimentos y Nutrición, ICTAN-CSIC, Spain. See Annex 2.

<sup>(7) &#</sup>x27;Detections' is an all-encompassing term, which may include seizures and/or collected and/or biological samples. Seizure means a substance available (seized) through law enforcement activities (police, customs, border guards, etc.). Collected samples are those that are actively collected by drug monitoring systems (such as test purchases) for monitoring and research purposes. Biological samples are those from human body fluids (urine, blood, etc.) and/or specimens (tissues, hair, etc.).

were originally associated with 5-APB or 6-APB (6-(2-aminopropyl)benzofuran). In several of the fatalities an empty bag labelled '6-APB' was present at the scene, but 6-APB was not detected in post-mortem samples. A small number of tablets resembling ecstasy (<sup>8</sup>) have also been seized that were found to contain 5-IT.

In some seizures, 5-IT has been reported to be the only psychoactive substance detected. There have been a small number of seizures where 5-IT has been found in combination with: 5,6-methylenedioxy-2-aminoindane (MDAI); methylthienylpropamine (1-(thiophen-2-yl)-2methylaminopropane, MPA) and caffeine; diphenyl(pyrrolidin-2-yl)methanol (diphenylprolinol, D2PM); and ethylphenidate. No quantitative data were provided.

Analysis using gas chromatography (GC) and liquid chromatography (LC) coupled with mass spectrometry (MS) is straightforward with suitable equipment and analytical reference material. No such material was available when 5-IT emerged. Given that the isomer 3-(2-aminopropyl)indole (AMT) produces virtually identical mass spectra under some conditions, some Member States have reported that they were unable to discriminate between these two substances. The EU early-warning system has made efforts to highlight this issue and provide technical information to Member States to facilitate the discrimination between the two. No information was provided regarding the possible presence of the other isomers on the drug market. The implementation of suitable chromatographic techniques would be expected to allow successful separation if the reference materials are available for comparison. A full analytical profile is provided in Annex 1. Infrared spectroscopy can also be useful for bulk analysis of pure compounds.

The synthesis of 5-IT was first published in 1963. 5-(2-Aminopropyl)indole is mentioned in patents that claim derivatives of this compound, and a broad range of other arylethylamines, as prodrugs that may have potential medicinal applications. It should be noted that this does not necessarily mean that these will be commercialised. 5-(2-Aminopropyl)indole is available as an analytical reference standard and for use in scientific research. There are no known uses of 5-IT as a component in industrial, cosmetic or agricultural products. There are currently no other indications that 5-IT may be used for other legitimate purposes.

5-(2-Aminopropyl)indole has no established or acknowledged medical value or use (human or veterinary) in the European Union. There is no marketing authorisation (existing, ongoing or suspended) for 5-IT in the European Union or in the Member States that responded to the information request by the EMA that was launched under Article 5 of the Council Decision. There is no information that 5-IT is used for the manufacture of a medicinal product or an active pharmaceutical ingredient (API) of a medicinal product in the European Union. However, it should be noted that there is no European Union database on the synthetic routes of all registered medicinal products. Therefore, the use of 5-IT cannot be ruled out with certainty.

There are no data available from scientific studies on the pharmacokinetics of 5-IT. Limited information is available from self-reports that may provide an indication of the pharmacokinetic parameters such as time of onset of desired effects, adverse effects, or duration of action of 5-IT. One user report noted that 5-IT has long-lasting stimulant effects of about twelve hours when 20 mg is taken orally. Limited, and sometimes conflicting, user reports from Internet drug user discussion forums mention the time course of effects. In some cases, this includes an apparent delayed onset. If this is the case, some users may take additional amounts of 5-IT, thus increasing the risk of acute toxicity.

In terms of pharmacodynamics, a study commissioned by the EMCDDA in 2013 found that racemic 5-IT is a reversible, competitive and highly selective inhibitor of monoamine oxidase-A (MAO-A) (IC<sub>50</sub> of 1.6  $\mu$ M and  $K_i$  of 0.25  $\mu$ M) but not MAO-B (<sup>9</sup>). In addition, an *in vitro* experimental comparison found 5-IT to be less potent than the known MAO-A inhibitors clorgyline and harmaline, but more potent than toloxatone and moclobemide.

A study from 1968 that investigated the inhibition of MAO by 5-IT and its five isomers reported the  $IC_{so}$  values for 5-IT, 6-(2-aminopropyl)indole (6-IT) and 3-(2-aminopropyl)indole (AMT), as 22, 4.6 and 58  $\mu$ M, respectively. These substances were also evaluated for their ability to antagonise pentylenetetrazole/reserpine-induced tonic extensor seizures in mice. 5-(2-Aminopropyl)indole appeared to be less active than 6-IT but more active than AMT with regards to anti-reserpine activity. AMT has been shown to induce stimulant effects in mice; however, 5-IT has yet to be studied in this respect.

No animal studies were identified that investigated the median lethal dose  $(LD_{50})$  of 5-IT.

No animal studies were identified that investigated the potential for self-administration of 5-IT.

No human studies were identified that investigated the psychological and/or behavioural effects of 5-IT.

<sup>(8)</sup> The term ecstasy here is used in a broad sense to refer to tablets that contain MDMA (or related substances) or are presented as containing such substances.

<sup>(9)</sup> IC is the inhibitory concentration, Ki is the inhibition constant.

## Chemical precursors that are used for the manufacture of 5-(2-aminopropyl)indole

There is no information that suggests that 5-IT is manufactured in the European Union. One Member State reported a seizure of a bulk quantity of 5-IT powder (20.5 kg) that had been shipped from, and apparently manufactured in, India. The chemical precursors and the synthetic routes used to manufacture the 5-IT detected in the European Union are unknown. Therefore, the impurities and side-products are also unknown.

One classic approach used for the synthesis of 5-IT includes a condensation reaction using indole-5-carboxaldehyde and nitroethane as starting materials. The resulting intermediate can then be reduced to produce 5-IT. Other methods and reagents of reduction may also be used. The starting materials appear to be commercially available and are not under international control. These reactions are feasible in basic laboratory settings and do not require sophisticated equipment. Further synthetic routes are possible and more details are provided in Annex 1.

## Health risks associated with 5-(2-aminopropyl)indole

#### Individual health risks

The assessment of individual health risks includes a consideration of the acute and chronic toxicity of 5-IT, as well as its dependence potential, and its similarities to and differences from other chemically related substances.

Despite the structural similarities of 5-IT to AMT, 5-APB and phenethylamines such as MDA, it is difficult to predict the pharmacological profile of 5-IT based on a comparison with these other substances due to potential differences in mechanisms of action.

There is limited information available on the main routes of administration for 5-IT. In two non-fatal intoxications the route of administration was nasal insufflation (snorting). A small number of user reports from Internet drug discussion forums suggest that routes of administration include oral ingestion (swallowing), nasal insufflation, sublingual, intravenous injection and rectal insertion. These routes of administration are consistent with the forms of 5-IT encountered in seizures and test-purchases. There is no information in relation to the specific adverse health effects of 5-IT when administered through these routes. However, some of these routes, for example injection, may have associated health risks.

Systematic data are not routinely collected in Europe on acute toxicity related to 5-IT and no studies were identified in the literature.

Although there have been reports of detection of 5-IT in non-fatal intoxications, there is insufficient clinical details in these reports to be able to determine the clinical pattern of acute toxicity. In one case where 5-IT was the only substance detected, the observed adverse effects were tachycardia, mydriasis, agitation and tremor. In the other cases, 5-IT was detected along with other substances. In some of these, tachycardia, mydriasis, agitation and tremor were again reported. In addition, fatigue, hallucinations, unconsciousness, hypertension and hyperthermia were also observed. The presence of other substances may account, at least in part, for some or all of the effects. In addition, details of a nonanalytically confirmed case were provided where the symptoms included restlessness, agitation, disorientation, shivering, sweating, mydriasis, tachycardia and hyperthermia.

Self-reports of adverse effects (including those on Internet discussion forums) include increased heart rate, anorexia, diuresis, slight hyperthermia, muscle rigidity and jaw clenching. The limitations of self-reports, including the fact that users may be unaware of or misinformed about the substance they have consumed, should be borne in mind when interpreting these reports — users may have taken other substances that may account for some or all of the effects described.

As some users may be unaware that they have taken 5-IT (for example, by consuming a 'Benzo Fury' product or a tablet containing 5-IT), it is likely that the acute toxicity related to the use of the substance is under-reported.

Four Member States have reported a total of 24 fatalities where 5-IT has been detected in post-mortem samples: 15 in Sweden, four in Hungary, four in the United Kingdom and one in Germany. These occurred between April and August 2012. The individuals were aged between 19 and 55 years old, with only one older than 40 (mean age 31 with a 95 % confidence interval of 27 to 34 and an interquartile range between 24 and 33). Twenty-one were male, one was female and in the remaining two cases the sex was not reported. In seven of the cases no other substances were detected. In the remaining cases, 5-IT was present along with one or more other substances. While it is not possible to determine with certainty the role of 5-IT in all of these fatalities, in some cases it has been specifically noted in the cause of death. While there are insufficient clinical details on the non-fatal and fatal intoxications to be able to determine the clinical pattern of acute toxicity, evidence of hyperthermia was reported in several cases.

Given the limited information available on the pharmacology of 5-IT, it is difficult to predict any potential drug interactions or contra-indications (including those that may arise from the use of alcohol and/or tobacco). However, the MAO inhibition activity of 5-IT may result in potential interactions with drugs acting on the monoaminergic system.

No experimental studies were identified that investigated the potential for chronic 5-IT toxicity in humans, including reproductive toxicity, genotoxicity and carcinogenic potential.

There appear to be no published studies on the tolerance or dependence producing potential of 5-IT.

#### Public health risks

The public health risks associated with 5-IT may be categorised in terms of: patterns of use (extent, frequency, route of administration, etc.); availability and quality of the drug; information, availability and levels of knowledge amongst users; and negative health consequences.

In some cases, 5-IT is being sold and consumed as a substance in its own right. Similar to other stimulant drugs, users may combine 5-IT with other substances (stimulants and/or depressants including alcohol). However, some users have taken 5-IT unknowingly along with or instead of other substances, particularly stimulants.

There is no information on the purity of the 5-IT that is present on the drug market. In some of the seizures and test purchases, 5-IT has been reported to be the only psychoactive substance detected. In addition, there have been a small number of seizures where 5-IT has been found in combination with other psychoactive substances, particularly stimulants (e.g. ethylphenidate, methylthienopropamine).

There are no prevalence data on the use of 5-IT. However, 5-IT has been detected in a 'legal high' product labelled as 'Benzo Fury'. Furthermore, 'Benzo Fury' was reported to have been taken in three non-fatal intoxications. It is therefore relevant to consider the available data on the use of 'Benzo Fury'. In addition, a small number of tablets that resembled ecstasy have also been found to contain 5-IT. Users who take such ecstasy tablets may also be exposed to 5-IT.

It is important to note that a number of different new psychoactive substances have been detected in products sold as 'Benzo Fury'. A non-representative Internet survey conducted among readers of a dance music magazine and the *Guardian* newspaper found that overall 2.4 % of respondents and 3 % of 'regular clubbers' from the United Kingdom reported use of 'Benzo Fury' in the last year.

One Member State reported the detection of 5-IT in biological samples from 10 individuals not related to non-fatal intoxications and fatalities. The individuals were suspected to have committed minor drug offences or were people in drug treatment programmes. Additional information on these cases is not available to allow further analysis.

While the routes of administration have been discussed above, it is noteworthy that in a small number of cases injecting has been reported. Injecting drugs can be associated with a range of public health risks, including bacterial infections and blood borne viruses such as human immunodeficiency virus, hepatitis C and hepatitis B.

It is likely that 5-IT will be used in similar environments as other stimulants. This would include the home, bars, nightclubs and music festivals.

There is limited information on the route of supply of 5-IT. Since June 2012, 5-IT has been seized in seven Member States, as well as in Croatia and Norway. It has typically been seized as a powder. A small number of tablets, and, in one instance, capsules have been seized. Aside from the bulk seizure noted below, the powder seizures weighed between 0.2 and 97.3 grams. In one case, seven tablets were seized that resembled ecstasy. Customs authorities in two Member States seized small packages containing 5-IT that had been posted from other Member States.

Information from the structured Internet search conducted by the EMCDDA suggests that 5-IT is commercially marketed through Internet shops selling 'legal highs' or 'research chemicals'. In some non-fatal intoxications and in one fatality it was reported that the users had sourced 5-IT on the Internet. The analysis of two test purchases that were sold as 5-IT from Internet shops confirmed the presence of the substance.

The Internet search identified a number of chemical suppliers on a trade website that claimed to be able to supply 5-IT in bulk quantities. One report was received of a bulk seizure (20.5 kg) of 5-IT shipped from India.

## Social risks associated with 5-(2-aminopropyl)indole

There is a lack of information on the social risks associated with 5-IT.

One Member State reported the detection of 5-IT in biological samples from 10 individuals suspected to have committed minor drug offences or people that are in drug treatment programmes. Additional information on these cases is not available to allow further analysis.

There have been no studies that have investigated the impact of 5-IT use on educational outcomes such as attendance, concentration and exam performance. Similarly, there is no information on the effect of 5-IT use on performance/ attendance at work, career progression, effects on personal relationships or neglect of family.

It is not possible at this time to estimate whether 5-IT is associated with higher healthcare costs than other stimulant drugs.

Information on the level of involvement of organised crime and information on seizures and/or detections by the authorities, and the manufacture of 5-(2-aminopropyl)indole

There is no information to suggest the involvement of organised crime or criminal groups in the manufacture, distribution (trafficking) and supply of 5-IT. However, as noted above, in one Member State seven tablets were seized that resembled ecstasy. Further information about this case would be required to assess whether or not there were any links to organised crime.

In one Member State where 5-IT is controlled, a case of unlawful supply was reported. This involved distribution at street level and using the postal system.

See section on health risks and Annex 1 for more details of seizures or detections related to 5-IT.

### Information on any assessment of 5-(2-aminopropyl)indole in the United Nations system

The World Health Organization is the specialised agency of the United Nations designated for the evaluation of the medical, scientific and public health aspects of psychoactive substances under the 1961 United Nations Single Convention on Narcotic Drugs, and the 1971 United Nations Convention on Psychotropic Substances. On 10 October 2012 the World Health Organization informed the EMCDDA that 5-(2-aminopropyl)indole is currently not under assessment and has not been under assessment by the United Nations system.

### Description of the control measures that are applicable to 5-(2-aminopropyl)indole in the Member States

5-(2-Aminopropyl)indole is not listed for control in the 1961 United Nations Single Convention on Narcotic Drugs or in the 1971 United Nations Convention on Psychotropic Substances (together 'UN drug conventions').

Cyprus and Denmark control 5-(2-aminopropyl)indole under legislation by virtue of their obligations under the UN drug conventions. Twenty-five Member States, Croatia, Turkey and Norway do not control 5-(2-aminopropyl)indole by virtue of their obligations under the UN drug conventions.

Five countries use other legislative measures to control 5-(2-aminopropyl)indole. In Austria, 5-(2-aminopropyl)indole is subject to control measures according to the law on new psychoactive substances. In Hungary, 5-(2-aminopropyl) indole is controlled as a new psychoactive substance by Government Decree 66/2012. In Sweden, 5-(2-aminopropyl) indole is regulated under the Act on the Prohibition of Certain Goods Dangerous to Health. In Germany, 5-(2-aminopropyl) indole is regulated under the Medical Products Act. In Norway 5-(2-aminopropyl)indole is regulated under the Medicines Act.

## Options for control and the possible consequences of the control measures

Under Article 9.1 of the Council Decision, the option for control that is available at European Union level is for the

Member States to submit the new psychoactive substance 5-(2-aminopropyl)indole to control measures and criminal penalties, as provided for under their legislation, by virtue of their obligations under the 1971 United Nations Convention on Psychotropic Substances. There are no studies on the possible consequences of such control measures on 5-IT. If this option of control is pursued, the Committee considers that the following consequences are possible. Some of these may apply to any new psychoactive substance.

- This control option could be expected to limit the availability of 5-IT and hence the further expansion of the current open trade in this substance.
- A health consequence that may result from this control option is the benefit brought about by the presumed reduction in availability and use.
- This control option could facilitate the detection, seizure and monitoring of 5-IT related to its unlawful manufacture, trafficking and use. In so doing, it could facilitate cooperation between the judicial authorities and law enforcement agencies across the European Union.
- This control option would imply additional costs for the criminal justice system, including forensic services, law enforcement and the courts.
- This control option could lead to replacement with other (established or new) psychoactive substances that may in themselves have public health consequences.
- It is difficult to predict the impact of this control option on current or future research by the pharmaceutical or chemical industries.
- This control option could create an illicit market in 5-IT with the increased risk of associated criminal activity, including organised crime. This could include covert sales of 5-IT on the Internet or in bricks and mortar head shops.
- This control option could impact on both the quality/purity and price of any 5-IT still available on the illicit market. The extent to which this will impact on public health, criminality or levels of use is difficult to predict.

In order to examine the consequences of control, the Committee wishes to note that it will be important to monitor for the presence of 5-IT on the market post-control, should this control option be pursued.

Aside from the option for control under those stipulated in Article 9.1 of the Council Decision, other options for control may be available to Member States. These may include medicines legislation or restricting the importation and supply of the substance as some other Member States (and Norway) have already done.

### Conclusion

5-(2-Aminopropyl)indole appears to be a stimulant substance. It is a synthetic derivative of indole substituted at the phenyl side of the indole ring system. It is found mostly as a powder but also in tablets and capsules. The information that is available suggests that the most commonly reported routes of administration of 5-IT may be orally and by insufflation. One Member State reported that it might also be injected. It has no established or acknowledged medical use (human or veterinary) in the European Union. There are no indications that it may be used for any other purpose aside from as an analytical reference standard and in scientific research.

5-(2-Aminopropyl)indole is not listed for control in the 1961
United Nations Single Convention on Narcotic Drugs or in the
1971 United Nations Convention on Psychotropic Substances.
5-(2-Aminopropyl)indole is currently not under assessment
and has not been under assessment by the United Nations
system. Two Member States control 5-(2-aminopropyl)indole
under drug control legislation. Five Member States control
5-(2-aminopropyl)indole under other legislation.

5-(2-Aminopropyl)indole has emerged on the 'legal highs' market where it is sold as a 'research chemical' and has been detected in a 'legal high' product labelled 'Benzo fury'. 5-IT is sold on the Internet and in bricks and mortar head shops. In addition, it has also been detected in tablets resembling ecstasy. In some cases, analysis of samples has found 5-IT to be the sole psychoactive substance present. In other cases, it has been found in combination with other new psychoactive substances, particularly stimulants. There is limited information that it is also sold by street-level drug dealers.

5-(2-Aminopropyl)indole has been detected in seven Member States, as well as in Croatia and Norway. There are no prevalence data on the use of 5-IT. Limited information suggests that there may be some interest in using 5-IT among certain drug user groups. However, further information on the size of the demand and the characteristics of these groups is not available. There is no specific information on the social risks that may be related to 5-IT.

There is no information to suggest the involvement of organised crime in the manufacture, distribution (trafficking) and supply. There is no information to suggest that 5-IT is manufactured in the European Union. The chemical precursors and the synthetic routes used to manufacture the 5-IT detected in the European Union are unknown. There has been one report of a seizure of a bulk quantity of 5-IT powder (20.5 kg) that had been shipped from, and apparently manufactured in, India. The starting materials used in some of the synthetic routes described in the literature are commercially available and are not under international control. Several Member States reported that forensic and/or toxicological laboratories do not currently have validated procedures for the confirmation of 5-IT. This is in part due to the initial lack of certified reference material and the fact that 5-IT is not subject to control measures in some Member States. This may have led to under-reporting of 5-IT detections.

The acute toxicity of 5-IT appears to include symptoms that could be regarded as consistent with monoaminergic toxicity (including tachycardia and hyperthermia). In addition, there is a possibility of interactions with other substances, including medicinal products and stimulants, that act on the monoaminergic system. There appear to be no published studies assessing the acute or chronic toxicity, psychological and behavioural effects, nor the dependence potential of 5-IT in humans.

5-(2-Aminopropyl)indole either alone or in combination with one or more substances has been detected in 24 fatalities in four Member States and 20 non-fatal intoxications in three Member States. While it is not possible to determine with certainty the role of 5-IT in all of the fatalities, in some cases it has been specifically noted in the cause of death.

5-(2-Aminopropyl)indole appears to have been available since at least November 2011 although the evidence does not suggest it has been widely used. The fatalities associated with 5-IT occurred over a period of five months in 2012. This raises the concern that if this substance were to become more widely available and used, the implications for public health could be significant.

Many of the questions posed by the lack of evidence on the health and social risks of 5-IT, as for any new psychoactive substance, could be answered through further research. Areas where additional information would be important include: prevalence and patterns of use (including targeted studies that examine user groups and risk behaviours); market studies; chemical profiling studies; receptor binding and functional activity studies; metabolic pathway studies; behavioural studies; clinical patterns of acute and chronic toxicity in humans; the potential interaction between 5-IT and other substances (in particular those that affect the monoaminergic system); the dependence and abuse potential; and the social risks associated with its use.

The Committee notes that a decision to control 5-(2-aminopropyl)indole has the potential to bring with it both intended and unintended consequences. Potential intended consequences include reduced levels of manufacture, availability and ultimately use. This may reduce the health and social risks and consequences arising from the use of 5-IT. It is important to recognise that a potential unintended consequence of control may be the manufacture and availability of other substances. Finally, control measures should not inhibit the gathering and dissemination of accurate information on 5-IT to users, practitioners and decision makers.

## ANNEX 1 Technical report on 5-(2-aminopropyl)indole

Dr Simon Elliott and Dr Simon Brandt

### Section A. Physical, chemical, pharmaceutical and pharmacological information

A1. Physical, chemical, and pharmaceutical information

#### A1.1. Physical and chemical description

#### Chemical description and names

5-(2-Aminopropyl)indole is a synthetic derivative of indole substituted at the phenyl side of the indole ring system (position 5). It is a positional isomer of alphamethyltryptamine (AMT), which belongs to the tryptamine family, many of which show hallucinogenic and other psychoactive effects in humans. 5-(2-Aminopropyl)indole also contains the sub-structure of alpha-methylphenethylamine and therefore could be considered to be a substituted phenethylamine, many of which are stimulants. Limited data suggests that 5-(2-aminopropyl)indole has stimulant effects and possible hallucinogenic effects.

The systematic (International Union of Pure and Applied Chemistry, IUPAC) name of 5-(2-aminopropyl)indole is 1-(1H-indol-5-yl)propan-2-amine and other names that may be encountered include  $\alpha$ -methyl-1H-indole-5-ethanamine and 2-(1H-indol-5-yl)-1-methyl-ethylamine. A common abbreviation used for 5-(2-aminopropyl)indole is 5-IT (<sup>1</sup>). To a lesser extent the abbreviation 5-API is also used (<sup>2</sup>). Both these abbreviations are used by Internet retailers (<sup>3</sup>) advertising 5-(2-aminopropyl)indole as well as in Internet drug user discussion forums ('drug discussion forums'). This suggests that '5-IT' and '5-API' are used as 'street names'. The

(1) The origin of the abbreviation '5-IT' is not known at this time.

(3) The term 'Internet retailers' is used in this report to describe Internet shops that offer new psychoactive substances for sale often advertised as 'legal highs' and 'research chemicals'. Chemical Abstract Service (CAS) Registry Numbers for 5-(2-aminopropyl)indole

CAS Registry Numbers	Variant
3784-30-3	Unspecified amine
96875-04-6	Ethanedioate (1:1)/hydrogen oxalate/ bioxalate
1336260-35-5	(R)-Enantiomer amine
1336564-72-7	(S)-Enantiomer amine

Chemical Abstract Service (CAS) Registry Numbers for 5-(2-aminopropyl)indole are given in Table 1.

Excluding the abstractable proton on the nitrogen atom a total number of six positional isomers exist that can carry the 2-aminopropyl side chain. The synthesis of 5-(2-aminopropyl) indole (Figure 1) and its isomers was first described by Hofmann and Troxler (1963) and Troxler et al. (1968). Another isomer is *N*-methyltryptamine (NMT), which is commonly found in nature (Ott, 1996). A more recent example of the preparation of 2-(2-aminopropyl)indole (2-IT) was presented by Alhambra et al. (2001), who employed a solid-phase approach. The synthesis of the 3-(2-aminopropyl)indole (AMT) (<sup>4</sup>) isomer was first published in 1947 (Snyder and Katz, 1947). 5-(2-Aminopropyl)indole contains an asymmetric carbon but data on the availability of its enantiomeric forms on the market (including seized, collected and biological samples referred to in this report) are currently not available.

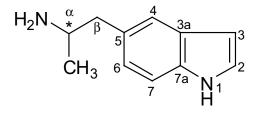
<sup>(2)</sup> The origin of the abbreviation '5-API' is thought to be derived from 5-(2-aminopropyl)indole.

TABLE 1

<sup>(4)</sup> Abbreviations and code names for AMT found in the literature include: α-methyltryptamine, AMT, α-MT, 3-IT, IT-290, IT-403, U-14, 162-E, Ro 3-0926, NSC 97069, and Indopan.

#### FIGURE 1

The numbered molecular structure, formula, weight and monoisotopic mass of 5-(2-aminopropyl)indole (<sup>5</sup>). Asterisk indicates chiral centre



Molecular formula: C<sub>11</sub>H<sub>12</sub>N<sub>2</sub> Molecular weights: 174.24 g/mol (base) Monoisotopic mass: 174.1157 Da

#### Identification and analytical profile

The free base gives a slightly violet response (Keller test) whereas the van Urk test results in the formation of a red colour (Hofmann and Troxler, 1963). Further information on the presumptive tests for 5-(2-aminopropyl)indole are not available. The reported melting points are: 81–83 °C (free base) (petroleum ether/benzene) (Hofmann and Troxler, 1963 and Troxler et al., 1968); 199–201 °C (bioxalate salt) (methanol/diethyl ether) (Hofmann and Troxler, 1963); 194 °C (dec.) (hemisuccinate) (LGC GmbH, 2012). Analysis by high performance liquid chromatography diode array detection gave  $\lambda_{max}$  values at 218.3 nm and 272.8 nm (Elliott et al., 2012).

Nuclear magnetic resonance spectroscopy (NMR) data of 5-(2-aminopropyl)indole succinate (<sup>6</sup>): <sup>1</sup>H NMR (300 MHz, CD<sub>3</sub>OD):  $\delta$  7.42 (1H, br d, J = 1.1 Hz, H-4), 7.37 (1H, d, J = 8.3 Hz, H-7), 7.23 (1H, d, J = 3.2 Hz, H-3), 6.98 (1H, dd, J = 8.3 Hz, J = 1.7 Hz, H-6), 6.41 (1H, dd, J = 3.2 Hz, J = 0.8 Hz, H-2), 3.57-3.45 (1H, m (consistent with predicted dqd),  $\alpha$ -CH), 3.02 (1H, dd, J<sub>gem</sub> = 13.8 Hz, <sup>3</sup>J = 6.5 Hz, CH<sub>A</sub>H<sub>B</sub>), 2.86 (1H, dd, J<sub>gem</sub> = 13.8 Hz, <sup>3</sup>J = 6.5 Hz, CH<sub>A</sub>H<sub>B</sub>), 2.86 (1H, dd, J<sub>gem</sub> = 13.8 Hz, <sup>3</sup>J = 6.6 Hz, CH<sub>3</sub>). <sup>13</sup>C NMR (75 MHz, CD<sub>3</sub>OD):  $\delta$  179.4 (succinate), 137.0 (C-7a), 129.9 (C-3a), 127.5 (C-5), 126.3 (C-3), 123.5 (C-6), 121.8 (C-4), 112.6 (C-7), 102.2 (C-2), 50.8 ( $\alpha$ -CH), 42.2 (CH<sub>2</sub>), 32.9 (CH<sub>2</sub>, succinate), 18.5 (CH<sub>3</sub>) (Elliott et al., 2012).

Mass spectrometry data: 5-(2-aminopropyl)indole (5-IT) and 3-(2-aminopropyl)indole (AMT) have been found to produce virtually identical mass spectra, especially when applying conventional electron ionization mass spectrometry (EI-MS) procedures. Thus, all six potential 2-aminopropyl isomers may be expected to yield very similar mass spectra. However, the implementation of suitable chromatographic techniques would be expected to allow successful separation if the reference materials are available for comparison.

Consistent with mass spectral behaviour reported for isomeric psychoactive tryptamines (Martins et al., 2010), key fragments observed under EI-MS conditions (m/z) were: 44 (base peak), 131, 130, 77, 103, 117. The M++ (m/z 174) may be detectable at a minor relative abundance but may also be absent. CI-MS (MeOH as liquid CI reagent) gave the [M+H]<sup>+</sup> at m/z 175 as the base peak and a prominent fragment at m/z 158 following the loss of NH<sub>2</sub>. Positive electrospray tandem mass spectra (ESI-MS/MS) yielded m/z values of 77, 103, 117, 130, 143, 158 (relative abundance values dependent on collision energy) with some in-source fragmentation of the protonated molecule at m/z 175. When evaluating the ability to differentiate between 5-IT and AMT under ESI-MS/MS conditions, distinct differences in the relative abundances were observed, allowing for the potential use of ion ratios for multiple reaction monitoring (MRM) transitions. Thus, for AMT: m/z 175/158 (100 % abundance), m/z 175/143 (78 %), m/z 175/130 (30 %) and for 5-IT: m/z 175/158 (100 % abundance), m/z 175/143 (22 %), m/z 175/130 (84 %) (Elliott et al., 2012).

The Regulation on Registration, Evaluation, Authorisation and Restriction of Chemicals (REACH) registered substances database hosted by the European Chemicals Agency (ECHA) was searched using the CAS Registry Numbers listed above and no information was found.

The lack of a rapid qualitative screening method is a limiting factor for the detection of 5-(2-aminopropyl)indole in biological samples. Furthermore, many European forensic/ toxicological laboratories may not have procedures in place for analysing 5-(2-aminopropyl)indole in biological samples. In some cases this may be due to the lack of reference standards for the drug or difficulties in distinguishing between 5-(2-aminopropyl)indole and the related compound AMT.

#### Physical description

The free base form of 5-(2-aminopropyl)indole has been described to form skewed prisms (Troxler et al., 1968) and the bioxalate salt form has also been documented (Hofmann and Troxler, 1963). It has been reported that some Internet retailers have advertised 5-(2-aminopropyl)indole as the succinate salt. NMR data produced as part of the analysis of two collected samples of 5-(2-aminopropyl)indole (reported by the United Kingdom) were found to be consistent with the succinate form (see data above). The structured Internet search conducted by the EMCDDA for the Joint Report also noted that 5-(2-aminopropyl)indole hydrochloride was being offered for sale (EMCDDA & Europol, 2013a). Analytical

<sup>(5)</sup> For additional predicted data, see www.chemspider.com/Chemical-Structure.25991467.html

<sup>(6)</sup> NMR data is provided for 5-(2-aminopropyl)indole succinate as this is the form that was encountered in a collected sample that was analysed.

reference standards are commercially available (<sup>7</sup>). See section A1.2 for a description of the physical forms that have been reported.

### Methods and chemical precursors used for the manufacture of 5-(2-aminopropyl)indole

There is currently no information regarding manufacturing sites, the chemical precursors or the synthetic routes used for the 5-(2-aminopropyl)indole that has been detected on the drug market.

One classic approach used for the synthesis of 5-(2-aminopropyl)indole includes a condensation reaction using indole-5-carboxaldehyde and nitroethane. These substances are commercially available and are not under international control. The resulting 5-(2-methyl-2-nitrovinyl) indole can then be reduced with lithium aluminium hydride (LiAIH,) (Hofmann and Troxler, 1963; Troxler et al., 1968). Other methods and reagents of reduction, for example those also employed during phenylalkylamine synthesis, may equally be useful (Guy et al., 2008). The reactions are feasible in an amateur laboratory setting and do not require sophisticated equipment. In analogy to the reductive amination procedure used to obtain a range of phenylalkylamines, the use of 1-(1H-indol-5-yl)propan-2-one as a potential starting material might also be conceivable. However, an example of this manufacturing procedure is not available in the literature.

#### Typical impurities encountered in seized samples

There is currently no information available with regards to route-specific by-products produced during the synthesis of 5-(2-aminopropyl)indole. In addition, no data is currently available on the impurities detected in seized and collected samples.

In some samples, 5-(2-aminopropyl)indole has been reported to be the only psychoactive substance detected. Additionally, although not impurities, there have been a small number of reports where 5-(2-aminopropyl)indole has been found in combination with other psychoactive substances. These include: 5,6-methylenedioxy-2-aminoindane (MDAI) in Germany; methylthienylpropamine (1-(thiophen-2-yl)-2methylaminopropane MPA) and caffeine in tablets bearing markings resembling the Lexus logo (<sup>8</sup>) in Hungary; diphenyl(pyrrolidin-2-yl)methanol (diphenylprolinol, D2PM) in capsules in Guernsey (<sup>9</sup>); and ethylphenidate in a beige powder in Sweden. No quantitative data were provided for any seized or collected sample reported to the EMCDDA nor Europol.

#### A1.2. Physical/pharmaceutical form

Reports of seizures and collected samples have noted that 5-(2-aminopropyl)indole has been detected in: brown, pale/ light brown or beige powders; beige tablets bearing markings resembling the Lexus logo; brown glittery tablets; blue/green unmarked tablets; blue unmarked tablets commercially packaged as 'BENZO FURY'; capsules; and in residues on a spoon and in the liquid recovered from a syringe. See section C for further details of the seized and collected samples of 5-(2-aminopropyl)indole.

#### A1.3. Route of administration and dosage

As noted, 5-(2-aminopropyl)indole has been encountered as powders as well as tablets and capsules. These physical forms suggest that common routes of administration may be oral and by insufflation. Limited information from reports of non-fatal intoxications and deaths, and drug discussion forums, appear to support this (see below). The succinate salt of 5-(2-aminopropyl)indole, confirmed in the two collected samples reported by the United Kingdom, may be suitable for injection. Significantly, in this respect, Hungary has reported that 5-(2-aminopropyl)indole has been found in residues on a spoon and in the liquid recovered from a syringe. The assessment of the national focal point is that 5-(2-aminopropyl)indole is being injected in some cases.

In two non-fatal intoxications the route of administration was reported as nasal insufflation. A user report from Shulgin and Shulgin (1997) noted an example of oral administration of 20 mg. Drug discussion forums suggest that routes of administration include: oral ingestion (swallowing, such as 'bombing' (<sup>10</sup>)), nasal insufflation (snorting), sublingual, intravenous injection and rectal insertion (<sup>11</sup>). Reported doses used include: '20 mg' [route of administration not specified], '80 mg orally', 'bombed 100 mg', '150 mg swallowed', 'insufflated 65 mg' (<sup>12</sup>).

<sup>(7)</sup> For example www.logical-standards.com/index.php?mact=Products,cntnt01, details,0&cntnt01productid=1811&cntnt01returnid=57; and www. caymanchem.com/app/template/Product.vm/

catalog/12042;jsessionid=4E0344937486009FBED6743CFB66E902 (<sup>8</sup>) It is common to find markings on tablets sold as 'ecstasy' including those of

popular cultural and iconic brands often having an association with quality. Lexus is a luxury Japanese car manufacturer.

<sup>(9)</sup> British Crown Dependency of the Bailiwick of Guernsey, report received from the United Kingdom national focal point.

 $<sup>^{(10)}\,</sup>$  'Bombing' is where a drug is wrapped in cigarette paper (or similar) prior to swallowing.

 <sup>(1)</sup> www.drugs-forum.com/forum/showpost.php?p=1126167&postcount=9
 (2) www.drugs\_forum\_com/forum/showpost.php?t 140221

<sup>(12)</sup> www.drugs-forum.com/forum/showthread.php?t=140331 www.drugs-forum.com/forum/showthread.php?t=172223 www.bluelight.ru/vb/threads/616728-The-Big-amp-Dandy-5-IT-5-API-Thread

### A2. Pharmacology, including pharmacodynamics and pharmacokinetics

#### Pharmacodynamics

While detailed pharmacological investigations on 5-(2-aminopropyl)indole do not appear to have been published (13), one study was identified that investigated the ability of 5-(2-aminopropyl)indole and its five isomers to inhibit monoamine oxidase (MAO). The assay method was based on the ability of guinea pig liver homogenate to absorb oxygen generated from serotonin as the substrate. The activity was expressed as percentage inhibition. The IC<sub>50</sub> values for 5-(2-aminopropyl)indole, 6-(2-aminopropyl)indole (6-IT) and 3-(2-aminopropyl)indole (AMT), for example, were 22, 4.6 and  $58 \,\mu\text{M}$ , respectively. These data indicate that 6-IT was the most potent inhibitor amongst those three substances. These substances were also evaluated for their ability to antagonise pentylenetetrazole/reserpine-induced tonic extensor seizures in mice. 5-(2-Aminopropyl)indole appeared to be less active than 6-IT but more active than AMT with regards to antireserpine activity (Cerletti et al., 1968). While the AMT isomer has been shown to induce stimulant effects in mice (including body tremor, heightened locomotor activity, mydriasis and hyperthermia) (Lessin et al., 1965), the extent to which this extends to the remaining isomers, including 5-(2-aminopropyl) indole, remains to be studied. A short report on the 6-(2-aminopropyl)indole isomer provided some indication that intravenous administration (0.5 mg/kg) resulted in hypertension and related sympathomimetic features in dogs (Maxwell, 1964).

Given the lack of information on the pharmacological and toxicological properties of 5-(2-aminopropyl)indole, and drawing on the study by Cerletti et al. (1968) summarised above, the EMCDDA commissioned a study designed to provide further data on the possible effects of 5-(2-aminopropyl)indole on monoamine oxidase inhibition (Annex 2). This study used an in vitro assay with recombinant human MAO-A and B isoenzymes (using kynuramine as substrate) based on the procedure published by Herraiz and Caparro (2006). The study found that racemic 5-(2-aminopropyl)indole (in the form of the hemisuccinate salt) is a reversible, competitive and highly selective inhibitor of MAO-A (IC  $_{50}$  of 1.6  $\mu$ M and K of 0.25  $\mu$ M) but not MAO-B. In addition, an in vitro experimental comparison found 5-(2-aminopropyl)indole to be less potent than the known MAO-A inhibitors clorgyline and harmaline, but more potent than toloxatone and moclobemide (Table 2).

#### TABLE 2

Inhibition values determined from recombinant human monoamine oxidase-A assay. Racemic 5-(2-aminopropyl) indole was used in the form of the hemisuccinate salt

Compound	IC <sub>50</sub> (μΜ)	Κ <sub>i</sub> (μΜ)	K <sub>i</sub> (μM) from IC <sub>50</sub>
Clorgyline	0.016	_	0.016
Harmaline	0.020	—	0.004
5-(2-Aminopropyl)indole	1.6	0.25	0.32
Toloxatone	6.7	—	1.3
Moclobemide	>500	_	_

Shulgin and Shulgin (1997) reported long-lasting stimulant properties of around 12 hours duration following oral administration of 20 mg. Currently, no data are available on the presence and/or properties of single enantiomers. Increased potency was found to reside with the (*S*)-(+)enantiomer of AMT in both animals and humans (Nichols, 1986). Whether a similar relationship exists with 5-(2-aminopropyl)indole remains to be investigated.

There appears to be no published data on the biotransformation (metabolism) of 5-(2-aminopropyl)indole in animals or humans. Since this particular isomer carries the side chain at the 5-position, it is currently unknown whether similar transformations occur that have been observed with AMT. Early work carried out with in vitro (in rat liver microsomes) and in vivo samples (male albino rat urine following intraperitoneal injection of 5 mg/kg AMT and incubation with bacterial  $\beta$ -glucuronidase) indicated the presence of 6-hydroxy-AMT, 1-(1H-indol-3-yl) propan-2-one and 1-(6-hydroxy-1H-indol-3-yl)propan-2-one, respectively (Szara, 1961). A more recent example of metabolic studies in rats was provided by Kanamori et al. (2008) who observed the formation of 3-(2-aminopropyl)indolin-2-one, 2-amino-1-(1H-indol-3-yl)propan-1-ol, 6-hydroxy-AMT and 7-hydroxy-AMT in urine following enzymatic hydrolysis. In this study, four male Wistar rats received an oral dose of 10 mg/kg of AMT with urine collected and pooled over a 24 hour period. Overall, AMT was found to be poorly metabolised, as indicated by the relative contribution of signal intensities under GC-MS conditions.

#### Interactions with other drugs and medicines

Given the limited information that is available on the pharmacology of 5-(2-aminopropyl)indole it is difficult to predict with accuracy any particular potential drug interactions or contraindications. However, as stated above, the ability of 5-(2-aminopropyl)indole to inhibit MAO-A *in vitro* may result in potential interactions with drugs acting on the monoaminergic system. In particular this may be the case for serotonergic drugs that may present a risk of inducing serotonin syndrome, the symptoms of which can include tachycardia, hyperthermia, muscle rigidity and convulsions

<sup>(13)</sup> A literature search on 5-(2-aminopropyl)indole revealed a translated article (USSR, Academy of Sciences) on serotonergic properties of several tryptamines. However, inspection of the English translation did not appear to provide any data on 5-(2-aminopropyl)indole (Buznikov et al., 1965).

(Boyer & Shannon, 2005). In the context of 5-(2-aminopropyl) indole use, there may be a potential risk from the (concomitant) use of medicinal products (e.g. selective serotonin reuptake inhibitors (SSRIs)) as well as stimulant drugs that act on the monoaminergic system. These include amphetamine, MDMA (and other phenethylamines) and cathinone derivatives (e.g. mephedrone,

4-methylethcathinone). In this respect, some of these drugs have been detected in the biological samples from the non-fatal intoxications and deaths detailed in section D. It may be the case that a possible synergistic interaction may have played a role in these cases.

#### Pharmacokinetics

No animal studies were identified that investigated the pharmacokinetics of 5-(2-aminopropyl)indole. There is limited information available from Internet reports or from drug discussion forums that could be used to determine pharmacokinetic parameters such as time of onset of desired effects, adverse effects, or duration of action of 5-(2-aminopropyl)indole. As noted, Shulgin and Shulgin (1997) provided some limited information noting that 5-(2-aminopropyl)indole has long-lasting stimulant effects in humans of about twelve hours when 20 mg is given orally.

#### A3. Psychological and behavioural effects

No studies were identified that investigated the psychological and/or behavioural effects of 5-(2-aminopropyl)indole. As mentioned above, Shulgin and Shulgin (1997) provided some limited information noting that 5-(2-aminopropyl)indole may show long-lasting stimulant properties in humans for about twelve hours when 20 mg is given orally. The physical effects reported were increased heart rate, anorexia, diuresis, and slight hyperthermia. No further relevant details were reported. Section D1.2.1 discusses some of the effects that have been self-reported by users on drug discussion forums.

#### A4. Legitimate uses of the product

5-(2-Aminopropyl)indole is available as an analytical reference standard and is used in scientific research. 5-(2-Aminopropyl) indole is mentioned in patents that claim derivatives of this compound and a broad range of other arylethylamines as pro-drugs which may have potential medicinal applications (Jenkins & Sturmer, 2012; Van Wijngaarden et al., 1988). There are currently no other indications that 5-(2-aminopropyl) indole may be used for other legitimate purposes. There are no known uses of 5-(2-aminopropyl)indole as a component in industrial, cosmetic or agricultural products. There is no information that 5-(2-aminopropyl)indole is currently used in the manufacture of a medicinal product in the European Union. However, in the absence of a European Union database on the synthetic routes of all medicinal products this information cannot be verified. There is no marketing authorisation (existing, ongoing or suspended) for 5-(2-aminopropyl)indole neither in the European Union nor in the Member States that responded to the request for information from the European Medicines Agency (EMCDDA & Europol, 2013a).

## Section B. Dependence and abuse potential

#### B1. Animal in vivo and in vitro data

No published experimental animal studies were identified that examined the dependence and abuse potential of 5-(2-aminopropyl)indole.

As detailed in section A.2, 5-(2-aminopropyl)indole has been shown to act as a relatively potent, selective and reversible inhibitor of monoamine oxidase inhibitor-A (MAO-A) *in vitro*. This suggests that it might either by itself or in combination with other substances potentiate serotonergic effects. Although 5-(2-aminopropyl)indole did not inhibit human recombinant MAO-B *in vitro* up to 500  $\mu$ M (Annex 2), the possibility of increased levels of other monoamines such as dopamine and noradrenaline may not be fully excluded. However, further studies are needed to investigate the dependence or abuse potential of this substance.

#### B2. Human data

There are no published cases in the scientific or grey literature nor user reports describing the potential for dependence or abuse potential for 5-(2-aminopropyl)indole. Additionally, there have been no studies investigating the dependence and/or abuse potential of 5-(2-aminopropyl)indole in humans. Information from local, regional or national drug treatment agencies about the dependence and abuse potential of 5-(2-aminopropyl)indole is not available. As noted, Shulgin and Shulgin (1997) provided some limited information that 5-(2-aminopropyl)indole may show long-lasting stimulant properties in humans for about twelve hours when 20 mg is given orally.

### Section C. Prevalence of use

## Information from seizures, collected and biological samples

The first official notification of 5-(2-aminopropyl)indole to the EU early-warning system was 1 June 2012 by the Norwegian national focal point. The reporting form details the seizure of one zip-lock bag containing 1 gram of light brown powder intercepted at Oslo Airport, Gardermoen, on 17 April 2012 by customs authorities. The identification was based on the analytical technique of GC-MS alone.

Seven Member States (Denmark, Germany, Finland, Hungary, the Netherlands, Sweden and the United Kingdom) and Norway have reported seizures of 5-(2-aminopropyl)indole.

At the time of writing the Joint Report, several Member States reported that many forensic and/or toxicological laboratories did not have validated procedures for the confirmation of 5-(2-aminopropyl)indole in seized, collected and biological samples (EMCDDA and Europol, 2013a). The lack of certified reference material has meant that some laboratories could not distinguish 5-(2-aminopropyl)indole from the related compound AMT which was also present in samples seized on the drug market at the time. Furthermore, in the case of biological samples there is no rapid qualitative screening method for the detection of 5-(2-aminopropyl)indole. Overall, this may have led to the under-reporting of 5-(2-aminopropyl) indole.

5-(2-Aminopropyl)indole has typically been encountered in seizures and collected samples in the form of powders, as well as in tablets and capsules. Where information has been provided, the quantities of powder ranged from 0.2 grams (Hungary) to 20.5 kilograms (the Netherlands). Hungary reported a seizure of seven beige tablets bearing markings resembling the Lexus logo (14). This may suggest that 5-(2-aminopropyl)indole is being sold as 'ecstasy', as Europol have reported that tablets containing MDMA and bearing this logo, as well as a tablet punch (for imprinting logos on tablets as part of the manufacturing process), have been seized in the past. In Sweden, blue/green unmarked tablets and brown glittery tablets were also seized. In the United Kingdom, blue unmarked tablets were seized from a head shop and were found in commercial packages marked 'Benzo Fury' that also displayed an image of the chemical structure of 5-APB (5-(2-aminopropyl)benzofuran) (15). There has been one report of residues found on a spoon and one report where 5-(2-aminopropyl)indole was recovered from the liquid in a syringe (Hungary). This may suggest that 5-(2-aminopropyl) indole is being injected by some users. See Appendix for details of seizures and collected samples reported to EMCDDA and Europol.

Two collected samples from the United Kingdom that were purchased from Internet retailers were found to be consistent with the succinate form of 5-(2-aminopropyl)indole.

Sweden reported the detection of 5-(2-aminopropyl)indole in 10 biological samples (one blood; nine urine) from individuals suspected to have committed minor drug offences or people that are in drug treatment programmes. Further information on these cases is not available.

#### Availability from Internet retailers

A structured Internet search was conducted in March 2013 using the EMCDDA snapshot methodology to identify Internet retailers offering 5-(2-aminopropyl)indole for sale (16). Five Internet retailers were identified that currently offered the substance for sale to consumers in the European Union. In addition two further sites were identified that stated that 5-(2-aminopropyl)indole would be available for sale soon. On two of the sites offering the drug for sale all of the 5-(2-aminopropyl)indole products were out of stock and on one of these sites the prices given were promotional prices. Between them, the five retailers offered a total of 21 products for sale that claimed to contain 5-(2-aminopropyl)indole (11 products in powder form, two in capsules and eight for which the physical form was not stated). Three sites quoted prices in GBP, one in EUR and one did not state the price. Three sites offered 5-(2-aminopropyl)indole in powder form. The price per gram ranged from GBP 32 to 40. The largest quantity offered for sale was 5 grams at GBP 22.95 per gram. One site offered 5-(2-aminopropyl)indole in capsule form although no prices

<sup>(14)</sup> It is common to find markings on tablets sold as 'ecstasy' including those of popular cultural and iconic brands often having an association with quality. Lexus is a Japanese car manufacturer.

<sup>(15)</sup> Although Internet retailers typically advertise 'Benzo Fury' products (or using synonyms such as 'BENZO FURY', 'BenzoFury', 'Benzo-fury', 'Benzo', and

<sup>&#</sup>x27;Fury') as containing 6-APB or 5-APB, a structured search of the European database on new drugs (EDND) found that seized and collected samples of 'Benzo Fury' products have contained: 6-APB; 5-APB; D2PM; pentylone with caffeine, lidocaine and procaine; AM-2201 (tentative identification); and 5-(2-aminopropyl)indole. Additionally, published studies involving the analysis of collected and biological samples suggest that 'Benzo Fury' products contain: 6-APB; 5-APB; D2PM; and 1-benzylpiperazine (BZP) with 3-trifluoromethylphenylpiperazine (3-TFMPP) and caffeine (Ayres & Bond, 2012; Baron et al., 2011; Wood et al. 2011; Wood et al. 2012).

<sup>(&</sup>lt;sup>16</sup>) The Internet search engine 'google.co.uk' was searched (March 2013) for Internet retailers offering 5-(2-aminopropyl)indole for sale. On the advanced search page, Google was configured so that results were not narrowed by language and region. The search string used was: buy '5-IT' OR '5-API' OR '5-(2-aminopropyl)indole'. The first 100 sites were reviewed in full then sampling continued until 20 successive sites unrelated to the sale of 5-(2-aminopropyl)indole were identified. Websites that offered 5-(2-aminopropyl)indole for sale were reviewed and relevant information, such as the amount offered (mass of powder, number of capsules/pellets) and cost of purchase was recorded on a structured reporting form.

were stated. The quantities of 5-(2-aminopropyl)indole per capsule were 80 mg and 100 mg. The site claimed that the effects of the 80 mg capsules last 3–4 hours and those of the 100 mg capsules last 5–6 hours. Some of the websites suggested that there is a similarity between 5-(2-aminopropyl) indole and 5-APB, 6-APB and MPA. No site offered products that contained both 5-(2-aminopropyl)indole and other new psychoactive substances. In addition, a number of suppliers were identified on the trade website tradevv.com that claimed to supply 5-(2-aminopropyl)indole in bulk quantities. However, details of the amounts offered and prices were only available on direct application to these suppliers.

#### Prevalence of use

No studies were identified that investigated the prevalence of 5-(2-aminopropyl)indole use.

One Member State reported the detection of 5-(2-aminopropyl) indole in biological samples from 10 individuals not related to non-fatal intoxications and deaths. The individuals were suspected to have committed minor drug offences or were people in drug treatment programmes. Information on these cases is not available to allow further analysis.

In addition, 5-(2-aminopropyl)indole has been detected in a 'legal high' product labelled as 'Benzo fury' (see footnote 15). Furthermore, in three non-fatal intoxications 'Benzo Fury' was the product reported to have been taken. In several of the fatalities an empty bag labelled 6-APB (6-(2-aminopropyl) benzofuran) was found, but not detected in post-mortem samples. A small number of tablets resembling ecstasy have also been found to contain 5-(2-aminopropyl)indole. It is therefore relevant to discuss the available prevalence data on the use of 'Benzo Fury' products, 6-APB and ecstasy.

## Information on the use of 'Benzo fury' products and 6-APB

Two Internet surveys were identified that examined the use of 'Benzo Fury'. One of these also examined the use of 6-APB. While these surveys provide some indication of the use of 'Benzofury' products, the results are not generalisable to other groups and populations as they are non-probablistic convenience sample surveys. In addition it is important to note both that the surveys predate the detection of 5-(2-aminopropyl)indole on the European drug market and a number of different new psychoactive substances have been detected in products sold as 'Benzo Fury' (see footnote 15).

The first survey was conducted among readers of a dance music magazine and the *Guardian* newspaper. It found that,

overall, 2.4 % of respondents (n=7,700) and 3 % of 'regular clubbers' from the United Kingdom reported use of 'Benzo Fury' in the last year. In comparison, the self-reported last year prevalence for 'regular clubbers' of mephedrone was 30 %, MDAI was 3 % and methylone was 2 % (Mixmag, 2012). The second study conducted among self-reported users of new psychoactive substance mainly from Ireland (n=329), found that of the 159 respondents who reported using 'party pills' and 'liquid highs', 1.3 % (2/159) had used a product named 'Benzo Fury'; while none of the respondents reported use of 6-APB (Kelleher et al., 2011).

Data from the National Poisons Information Service (NPIS) in the United Kingdom indicate that there have been a small number of telephone calls and Toxbase access requests in relation to 6-APB. No information was provided on 5-(2-aminopropyl)indole itself (Health Protection Agency, 2012).

#### 5-(2-Aminopropyl)indole in tablets resembling 'ecstasy'

Hungary reported the seizure of seven tablets that contained both 5-(2-aminopropyl)indole and methylthienylpropamine bearing markings resembling the Lexus logo (Appendix). As noted, Europol have reported MDMA tablets and a tablet punch (for stamping logos on tablets) bearing the Lexus logo have been seized in the past. It may be the case that some ecstasy users are at risk of exposure to 5-(2-aminopropyl) indole. In this respect, drug prevalence estimates suggest that about 2 million Europeans (aged 15–64) have used ecstasy during the last year (<sup>17</sup>) (EMCDDA & Europol, 2013b). However, as noted, the total number of such types of tablets containing 5-(2-aminopropyl)indole that have been reported so far is small and limited to one country.

#### Section D. Health risks

#### D1. Acute health effects

#### D1.1. Animal data

No studies were identified that investigated the acute toxicity of 5-(2-aminopropyl)indole in experimental animal models.

<sup>(17)</sup> European estimates are computed from national estimates weighted by the population of the relevant age group in each country. They are based on surveys conducted between 2004 and 2010/11 (mainly 2007–2010) and therefore do not refer to a single year. The term ecstasy is used in a broad sense to refer to substances that contain MDMA or other substances that are presented as ecstasy.

While detailed pharmacological investigations on 5-(2-aminopropyl)indole do not appear to have been published (18), as noted in section A2, one study was identified that investigated the ability of 5-(2-aminopropyl)indole and its five isomers to inhibit monoamine oxidase (MAO). The assay method was based on the ability of guinea pig liver homogenate to absorb oxygen generated from serotonin as the substrate. The activity was expressed as percentage inhibition. The IC<sub>50</sub> values for 5-(2-aminopropyl)indole, 6-(2-aminopropyl)indole (6-IT) and 3-(2-aminopropyl)indole (AMT), for example, were 22, 4.6 and 58 µM, respectively. These data indicate that the 6-IT isomer was the most potent inhibitor amongst those three substances. These substances were also evaluated for their ability to antagonise pentylenetetrazole/reserpine-induced tonic extensor seizures in mice. 5-(2-Aminopropyl)indole appeared to be less active than 6-IT but more active than the AMT isomer with regards to anti-reserpine activity (Cerletti et al., 1968). AMT has been shown to induce stimulant effects in mice (including body tremor, heightened locomotor activity, mydriasis and hyperthermia) (Lessin et al., 1965); the extent to which this extends to the remaining isomers, including 5-(2-aminopropyl) indole, remains to be studied. A short report on the 6-(2-aminopropyl)indole isomer provided some indication that intravenous administration (0.5 mg/kg) resulted in hypertension and related sympathomimetic features in dogs (Maxwell, 1964).

#### D1.2. Human data

#### D1.2.1. User reports

As noted, Shulgin and Shulgin (1997) reported that 5-(2-aminopropyl)indole may show long-lasting stimulant properties in humans of about twelve hours following oral administration of 20 mg. Effects reported were increased heart-rate, anorexia, diuresis, and slight hyperthermia. No further information was provided.

There are some user reports on drug discussion forums that discuss the use of 5-(2-aminopropyl)indole (e.g. (<sup>19</sup>)). These need to be interpreted with caution as there was no analytical confirmation of the substances used. In addition, some of the

(19) www.drugs-forum.com/forum/showthread.php?t=140331 www.drugs-forum.com/forum/showthread.php?t=172223 www.drugs-forum.com/forum/showpost.php?p=1126167&postcount=9 www.bluelight.ru/vb/threads/616728-The-Big-amp-Dandy-5-IT-5-API-Thread users describe taking other drugs prior to or with 5-(2-aminopropyl)indole.

Some of the websites suggest that there is a structural similarity between 5-(2-aminopropyl)indole and 5-ABP, MPA and AMT. In addition one websites alludes to 5-(2-aminopropyl)indole having similar effects to 5-APB while another lists the product as '5-IT (similar to 6-APB)'.

#### Drugs Forum:

The first discussion thread on the Drugs Forum website for 5-(2-aminopropyl)indole appears to have been started in August 2010; while the first user report relating to this substance appears to be in November 2011. The thread also includes reference to 5-(2-aminopropyl)indole as an isomer of AMT, with citation of various online reference sources (e.g. Wikipedia) as well as Shulgin and Shulgin's *TiHKAL* (1997).

#### User reports:

One user, after an apparent intravenous injection of 5-(2-aminopropyl)indole, reported 'incredible rush, not so strong stimulating properties like speed, feeling is more like ... aMT + weak speed'. Another reported 'very small psychedelic properties, reminds [me] of aMT'. Following 80 mg 'bombed' a user concluded that 'I would say this somewhere in effects between 6-APB and MDAI with an amphetamine like quality but also quite reminiscent of aMT just nowhere near as psychedelic and with no nausea or body load'. Another user who 'bombed' 100 mg of 5-(2-aminopropyl)indole summarised 'no come down, very stable euphoria and clear thoughts with a little bit of trippiness'. The use of 6-APB was mentioned by a number of users and one indicated a comparison stating that 5-(2-aminopropyl)indole was 'quite comparable to 6-APB, but not quite as debilitating in its intenseness, not as euphoric, with a slightly shorter duration'.

#### Bluelight:

Amongst initial user discussions regarding the relative risk of taking 'new research chemicals' such as 5-(2-aminopropyl) indole and making predictions of effects, one user who took 20 mg (unknown route) stated that 'the duration on 5-IT is rather long, with the entire experience lasting about 10 hours, probably slightly more'. Similar duration of effect was also noted by another user who had taken 100 mg: 'I still felt it after seven hours on a 100 mg dose'. However, another user in response to an extended come down experience of 22 hours postulated whether the user had actually taken 5-(2-aminopropyl)indole. Dose discussions also featured and one user surmised that 'at high doses I have seen reports of dysphoria, delirium, pain, unconsciousness, confusion, hyperthermia, tremors. I experienced only positive effects but I would not recommend a higher starting dose for these reasons'.

<sup>(&</sup>lt;sup>18</sup>) As noted in footnote 13, a literature search on 5-(2-aminopropyl)indole revealed a translated article (USSR, Academy of Sciences) on serotonergic properties of several tryptamines. However, inspection of the English translation did not appear to provide any data on 5-(2-aminopropyl)indole (Buznikov et al., 1965).

#### D1.2.2. 5-(2-Aminopropyl)indole associated acute toxicity

Two Member States (Sweden and the United Kingdom) reported a total of 20 non-fatal intoxications associated with 5-(2-aminopropyl)indole.

German police reported to Europol a case where a powder was seized from an unconscious person. It is not known if this is a non-fatal intoxication associated with 5-(2-aminopropyl) indole as further details are not available and therefore this case has not been included in this report.

#### Non-fatal cases reported by Sweden

Sweden reported 18 non-fatal intoxications where 5-(2-aminopropyl)indole was detected in biological samples. They occurred between January and August 2012.

Of the 18 cases, 16 were male and two were female. Their ages ranged between 17 and 53; the most common age was between 20 to 30 years, with 11 of the 18 falling into this bracket. In six cases, the individual stated they had taken '5-IT' (a commonly used abbreviation for 5-(2-aminopropyl)indole), in three cases the stated intake was 'benzofury'. Other cases mentioned taking ethylphenidate, etizolam, MDPV and/or 6-APB. One person said they had been 'drinking only coca cola from an unknown source'; another person stated they had taken 'an unknown substance'. 5-(2-Aminopropyl)indole was analytically confirmed in each case although the concentration was not determined. Other drugs detected in these cases were: ethylphenidate, 4-,5- or 6-APB, 4-methylethcathinone, buprenorphine, methylphenidate (and metabolites), 4-fluoroamphetamine, oxazepam, temazepam, diazepam metabolites, methylthienylpropamine, methoxetamine, 4-hydroxymidazolam (midazolam metabolite), ketamine, GHB (gamma-hydroxybutyrate), PMMA (paramethoxymethamphetamine), amphetamine, *N*-methamphetamine, 4-methylamphetamine,  $\alpha$ -PVP, cannabis, thiopental, pentobarbital, benzoylecgonine (cocaine metabolite), ethanol and metabolites. It is not known whether any of these substances (e.g. benzodiazepines and barbiturates) had been administered as part of medical treatment

The route of administration of 5-(2-aminopropyl)indole was indicated in two cases where the individuals reported having taken it by nasal insufflation. In three cases the individuals reported that they had sourced 5-(2-aminopropyl)indole from the Internet. The sources of 5-(2-aminopropyl)indole for the remaining 15 cases are not available.

The reported symptoms included dilated pupils, sweating, restlessness, fatigue, disorientation, agitation, mydriasis, anxiety, tachycardia, hypertension and hyperpyrexia. Hallucinations were mentioned in one individual where only 5-(2-aminopropyl)indole and benzodiazepines were detected (<sup>20</sup>).

#### Non-fatal cases reported by the United Kingdom

The United Kingdom reported two non-fatal intoxications associated with the second death case that is detailed in section D1.2.3. The two individuals had also reportedly ingested 'Benzo Fury' from the same source as the deceased. They were also examined at the hospital but neither appeared to have suffered any significant toxic effects. No further information on drug history or the amounts of 'Benzo Fury' taken is available.

#### D1.2.3. 5-(2-Aminopropyl)indole associated deaths

Four Member States (Sweden, the United Kingdom, Hungary and Germany) reported a total of 24 deaths associated with 5-(2-aminopropyl)indole (Table 3).

#### Deaths reported by Sweden

Sweden reported 15 deaths associated with 5-(2-aminopropyl)indole. The deaths occurred between April 2012 and July 2012. In 14 of the cases the cause of death was considered to be related to 5-(2-aminopropyl)indole. In the remaining case the cause was 'disease'. In the large majority of cases the cause of death was considered to be drug related although the ICD10 coding does not include naming 5-(2-aminopropyl)indole specifically. In the remaining cases, the cause was not ICD10 coded as being drug related and they were recorded as being due to epilepsy and, in another case, sudden cardiac arrest. In 14 cases the 5-(2-aminopropyl) indole concentration in post-mortem femoral blood ranged from between 0.7 and 5.1  $\mu$ g/g blood. In one case the concentration of 5-(2-aminopropyl)indole was 18.6 µg/g femoral blood. All of the decedents were male. Thirteen were aged between 20 and 30 years, the remaining two were over 30 years old. In two cases 5-(2-aminopropyl)indole was the only substance reported as detected. In the remaining cases 5-(2-aminopropyl)indole was found in combination with 'pharmaceuticals' or 'other drugs of abuse'. Notably some of these drugs have monoaminergic activity, such as sertraline, venlafaxine and MDMA.

<sup>(20)</sup> The example provided in the Joint Report of a non-fatal intoxication involving an 18-year-old female who had taken one capsule of 5-(2-aminopropyl) indole of unknown strength actually relates to a self-report that was not analytically confirmed. Although in the text of the Joint Report it appears that this case was one of the 13 non-fatal intoxications reported by Sweden, further information from the national focal point has confirmed that it was not part of this case series and instead was documented prior to the introduction of biological screening for 5-(2-aminopropyl)indole. See EMCDDA–Europol (2013a) for details further details of this case.

#### Deaths reported by Hungary

#### Hungary reported four deaths associated with

5-(2-aminopropyl)indole. Two of these deaths occurred in April 2012 and were originally believed to be related to AMT, which was reported as detected in post-mortem biological samples. The decedents, a 40-year-old male and a 35-year-old female, were found together in a flat.

The post-mortem concentrations determined as AMT were 34 mg/L and 84 mg/L respectively. These figures are provided only to show them relative to each other. The biological samples were no longer available for re-analysis. However, the re-analysis of powders found at the scene identified the presence of 5-(2-aminopropyl)indole and not AMT. The Hungarian national focal point noted that 'based on the active agent identified in the substance found next to the bodies it is assumed that the cause of the deaths was 5-(2-aminopropyl) indole intoxication rather than AMT intoxication'. As already noted, analytical reference standards were not available at the time and it was difficult to distinguish between 5-(2-aminopropyl)indole and AMT. No other substances were reported as detected.

The pathological cause of death in each case was 'circulatory failure and respiratory failure, where the direct causes of death ... were the results of 5-IT intoxication' and in the case of the female 'the respiration of vomited content of stomach might have had a limited impact too'. There were signs of 'prolonged sexual intercourse, extreme hyperthermia and the use of new psychoactive substances'.

The third death occurred in May 2012 and involved a 38-yearold male known 'drug abuser' who was found dead in his apartment along with injection paraphernalia. A sachet found next to the body contained 5-(2-aminopropyl)indole. 'The toxicological analysis identified 5-IT in the blood' but no quantitative information was available. No other substances were reported as detected. The cause of death was attributed to drug intoxication and respiratory failure.

The fourth death occurred in June/July 2012; a 24-year-old male died having purchased a product called 'Pink' from the Internet. The substance had been dissolved in water and consumed. 'Toxicological analysis identified 5-IT in the blood and stomach'. No other substances were reported as detected. The cause of death was attributed to circulatory and respiratory failure as a result of drug use and overdose.

#### Deaths reported by the United Kingdom

The United Kingdom reported four deaths associated with 5-(2-aminopropyl)indole. Details are only provided for two of these cases, both of which occurred in June 2012. The decedents were both male; one was 33 years old, the other was 19 years old.

The cause of death in the first case involving the 33-year-old was 'fatality following the ingestion of "Benzo Fury"' and certified as '5-(2- aminopropyl)indole (5-API; 5-IT) and Benzofuran toxicity'. The individual was treated in hospital prior to death. Analysis of the blood revealed an approximate 5-(2-aminopropyl)indole concentration of 0.379 mg/L in unpreserved post-mortem blood. Other drugs detected in the blood included 5-APB (0.016 mg/L), 6-APB (0.057 mg/L), diazepam (0.037 mg/L), nordiazepam (0.009 mg/L), temazepam (0.001 mg/L) and AMT (less than 0.01 mg/L). Urine analysis detected amphetamine, 5-(2-aminopropyl) indole, 5-APB, 6-APB, AMT and benzodiazepines. In addition, 5-(2-aminopropyl)indole, 5-APB, 6-APB, AMT and diazepam were detected in the stomach contents.

In the second case involving the 19-year-old, the toxicological investigation revealed 5-(2-aminopropyl)indole at a concentration of approximately 0.513 mg/L in ante-mortem blood (the deceased was admitted to hospital prior to death) and approximately 0.30 mg/L in unpreserved post-mortem blood. Other drugs detected included MDMA (0.468 mg/L ante-mortem blood, 0.502 mg/L post-mortem blood), MDA (0.036 mg/L ante-mortem blood, 0.046 mg/L post-mortem blood), 6-APB (0.005 mg/L post-mortem blood only), atropine and lignocaine. These drugs were also detected in the urine and stomach contents. It was noted that there was a high concentration of MDMA, which on its own was considered to be at a fatal level. However, a cumulative/synergistic effect of 5-(2-aminopropyl)indole was not excluded and the cause of death was recorded as 'multidrug toxicity'. This case is linked to the seizure of 116 blue tablets in branded packets labelled as 'BENZO FURY' that were found to contain 5-(2-aminopropyl)indole.

The remaining two deaths were reported in a letter to the *British Medical Journal.* The letter reports that 5-(2-aminopropyl)indole was detected in the post-mortem blood samples of two young adults. The authors note that 5-(2-aminopropyl)indole was 'found in combination with other drugs in one case'; while in the second case '5-APB/6-APB' was detected (Seetohul et al., 2012). It was ascertained from the national focal point that these cases were distinct from the other two cases reported by the United Kingdom. No further details are available at this time.

#### Death reported by Germany

Germany reported one death associated with 5-(2-aminopropyl)indole.

The report stated that on 23 May 2012, a 29-year-old man who was not known as drug user was found dead in his apartment. A powder was found under his bed which was analysed and found to contain 5-(2-aminopropyl)indole. The initial urine screen indicated a positive result for amphetamine/

methamphetamine. The preliminary autopsy report provided 'neither a hint on external assault and battery nor on a pathological-anatomic cause of death'. Further toxicological investigations revealed a high concentration of 5-(2-aminopropyl)indole in the blood and urine samples (the blood sample contained >1200 ng/ml) (Schäper et al., 2013). No other substances were reported as detected. The final cause of death has not yet been recorded; however, the German national focal point reported that intoxication by 5-(2-aminopropyl)indole is plausible.

This case highlights that there may be cross-reactivity issues with some screening tests. Further research is required to investigate this.

#### TABLE 3

Summary of deaths associated with 5-(2-aminopropyl)indole (5-IT). For reference against other reported cases  $\mu$ g/g is largely comparable to mg/L

Date of death	Deceased (age/sex)	5-(2-Aminopropyl) indole toxicological findings (blood)	Other drugs detected (blood unless otherwise indicated)	ICD10 coding or descriptive cause of death			
Sweden							
April 2012	23-year-old male	18.6 µg/g	AM–2201 4-APB (urine)	Toxic effects of non-medicinal substance.			
May 2012	31-year-old male	2.3 μg/g	0.05 μg/g hydroxyzine 0.04 μg/g etizolam	Poisoning by hallucinogen.			
May 2012	24-year-old male	2.4 µg/g	0.03 μg/g zopiclone 0.003 μg/g ethylphenidate 0.03 μg/g ritalinic acid	Un-attended death. No other cause found.			
May 2012	28-year-old male	3.8 µg/g	26 µg levitiracetam	Epilepsy.			
May 2012	20-year-old male	1.1 μg/g	0.02 μg/g benzoylecgonine 0.002 μg/g THC pentedrone [no quantitative data provided]	Sudden cardiac arrest.			
May 2012	31-year-old male	5.1 μg/g	0.04 μg/g 7-amino-clonazepam 0.01 μg/g perphenazine 0.12 μg /g ethylphenidate 2.6 μg/g ritalinic acid 0.0002 μg/g methylphenidate	Poisoning by drugs.			
May 2012	33-year-old male	4.2 μg/g		Poisoning by hallucinogen.			
May 2012	28-year-old male	2.5 μg/g	9.2 µg/g pregabalin	Poisoning by drugs.			
May 2012	40-year-old male	1.0 μg/g		Poisoning by hallucinogen.			
June 2012	31-year-old male	1.6 µg/g	0.2 μg/g alimemazine 0.1 μg/g desmethylalimemazine	Un-attended death. No other cause found.			
June 2012	29-year-old male	0.7 μg/g	$0.18 \mu\text{g/g}$ ethylphenidate $1.9 \mu\text{g/g}$ ritalinic acid	Accidental poisoning by drugs.			
June 2012	55-year-old male	2.1 µg/g	0.9 μg/g carisoprodol meprobamate (not quantitated) 0.32 μg/g 7-amino-clonazepam	Poisoning by drugs.			
June 2012	30-year-old male	2.1 µg/g	0.7 μg/g sertraline 2.5 μg/g desmethylsertraline 1.0 μg/g venlafaxine 0.5 μg/g o-desmethylvenlafaxine	Poisoning by drugs.			
June 2012	24-year-old male	1.1 µg/g	0.02 μg /g benzoylecgonine 0.53 μg/g MDMA 0.03 μg/g MDA	Poisoning by hallucinogen.			
July 2012	28-year-old male	1.7 μg/g	$0.008\mu g/g$ ethylphenidate	Un-attended death. No other cause found.			

Date of death	Deceased (age/sex)	5-(2-Aminopropyl) indole toxicological findings (blood)	Other drugs detected (blood unless otherwise indicated)	ICD10 coding or descriptive cause of death			
Hungary							
April 2012	40-year-old male	Not available	None	Circulatory failure and respiratory failure were the direct causes of death as a result of 5-IT intoxication.			
April 2012	35-year-old female	Not available	None	Circulatory failure and respiratory failure were the direct causes of death as a result of 5-IT intoxication. The respiration of vomited content of stomach might had a limited impact too.			
May 2012	38-year-old male	Not available	None	Brain oedema, frothy respiratory tract secretion, pulmonal oedema and minor degeneration of cardiac muscle were observed in the body. The report concludes that based on the case history and the diagnostic report drug intoxication and respiratory failure as a consequence of intoxication are the assumed causes of death.			
June/ July 2012	24-year-old male	Not available	None	The cause of death was circulatory and respiratory failure that developed due to metabolic failure, severe brain oedema, pulmonal oedema and cardiac failure. The report concludes that, in all probability, the cause of that was drugs use and overdose.			
United Kingdo	m						
June 2012	33-year-old male	0.379 mg/L	0.016 mg/L 5-APB 0.057 mg/L 6-APB 0.037 mg/L diazepam 0.009 mg/L nordiazepam 0.001 mg/L temazepam <0.001 mg/L AMT	The level of 5-IT is an approximate determination in unpreserved post mortem blood. All other analytes were detected in post mortem blood. Urine analysis detected amphetamine, 5-IT, 5-APB, 6-APB, AMT and benzodiazepines. In addition, 5-IT, 5-APB, 6-APB, AMT and diazepam were detected in the stomach contents			
June 2012	19-year-old male	0.30 mg/L	0.502 mg/L MDMA 0.046 mg/L MDA 0.005 mg/L 6-APB Atropine Lignocaine	The level of 5-IT is an approximate determination in unpreserved post mortem blood. 0.513 mg/L 5-IT was determined in ante mortem blood. Cause of death noted to be 'multi-drug toxicity'. All other analytes were detected in post mortem blood.			
Prior to 24 August 2012	'young adult'	Not available	'Other drugs'	Reported in letter to the British Medical Journal, no further details available.			
Prior to 24 August 2012	'young adult'	Not available	'5/6-APB'	Reported in letter to the British Medical Journal, no further details available.			
Germany							
May 2012	29-year-old male	>1200 ng/ml	None	The final cause of death has not yet been recorded; however, the national focal point reported that intoxication by 5-(2-aminopropyl) indole is plausible.			

#### D2. Chronic health effects

#### D2.1. Animal data

No studies were identified that investigated the chronic health effects of 5-(2-aminopropyl)indole in animals.

#### D2.2. Human data

No studies were identified that investigated the chronic health effects of 5-(2-aminopropyl)indole in humans.

#### D3. Factors affecting public health risks

## D3.1. Availability and quality of the new psychoactive substance on the market

5-(2-Aminopropyl)indole is offered for sale by Internet retailers as a substance in its own right. 5-(2-Aminopropyl)indole has also been detected in a 'legal high' type product branded as 'Benzo Fury'. There has also been one report from Hungary where 5-(2-aminopropyl)indole was seized as tablets resembling 'ecstasy'. Some individuals may be exposed to 5-(2-aminopropyl)indole intentionally. Others may be exposed unintentionally and unknowingly after consuming a product with no indication that it contains 5-(2-aminopropyl)indole or following its ingestion as a component of a mixture of other active substances (e.g. MDAI, 5- or 6-APB).

## D3.2. Availability of the information, degree of knowledge and perceptions amongst users concerning the psychoactive substance and its effects

There is relatively limited information on drug discussion forums regarding the effects and potential health/adverse effects related to the use of 5-(2-aminopropyl)indole. On some drug discussion forums the use of 5-(2-aminopropyl)indole as a drug in its own right has been discussed. This is supported by the finding that two collected samples from Internet retailers contained 5-(2-aminopropyl)indole (in powders) as well as the fact that Internet retailers offer various dosage forms claiming to contain the substance (section C). Nevertheless, it is likely that the information, degree of knowledge and perceptions amongst users concerning 5-(2-aminopropyl)indole and its effects are likely to be limited. In addition some users may be exposed to 5-(2-aminopropyl) indole unknowingly given that it has been detected in a 'legal high' type product labelled as 'Benzo Fury' as well as tablets resembling ecstasy.

#### D3.3. Characteristics and behaviour of users

There are self-reports from users on drug discussion forums who believe that they have specifically taken 5-(2-aminopropyl)indole. In some cases this appears to be in order to determine its relative effects compared to related compounds such as AMT in particular as well as 5- or 6-APB. This suggests a degree of risk-taking behaviour although some of the discussions have included harm reduction measures in relation to use of 'new research chemicals'.

#### D3.4. Nature and extent of health consequence

The limited documented information on the acute health effects of 5-(2-aminopropyl)indole have been discussed in section D1.2. There is insufficient information in the reported non-fatal intoxications and deaths where 5-(2-aminopropyl) indole has been detected to discuss in detail the circumstances of these cases. However, from the information available, it does not appear that any of these were related to road traffic accidents. The information available indicates that the presence of 5-(2-aminopropyl)indole has been analytically confirmed in a number of acute emergencies associated with the substance.

#### D3.5. Long-term consequences of use

As noted in sections D2.1 and D2.2 no animal or human data on the chronic health effects of 5-(2-aminopropyl)indole were identified. In particular, there have been no long-term follow up studies to determine whether 5-(2-aminopropyl)indole users are at greater risk of health deterioration later in life, or of developing chronic or life-threatening medical conditions.

## D3.6. Conditions under which the new psychoactive substance is obtained and used, including context-related effects and risks

As noted, it appears that the sourcing and use of 5-(2-aminopropyl)indole is generally related to individuals attempting to source the drug itself or when it has been inadvertently taken along with or instead of other stimulants. As noted in section C, the structured Internet search conducted by the EMCDDA identified five English-language Internet retailers that offered 5-(2-aminopropyl)indole for sale to consumers in the European Union. In addition, in one case 5-(2-aminopropyl)indole was detected in a 'legal high' type product labelled as 'Benzo Fury' that was sold in a bricks and mortar head shop. It is likely that 5-(2-aminopropyl)indole is used in the same environments as other stimulants. This would be typically, but not restricted to, home environments, bars/pubs, discotheques/nightclubs and outdoor music festivals. Limited information from drug discussion forums suggest that 5-(2-aminopropyl)indole is used at home and in nightclubs.

### Section E. Social risks

#### E1. Individual social risks

There is currently no data to be able to determine the impact of 5-(2-aminopropyl)indole in this area.

#### E2. Possible effects on direct social environment

There is currently no data to be able to determine the impact of 5-(2-aminopropyl)indole in this area.

#### E3. Possible effects on society as a whole

Sweden reported the detection of 5-(2-aminopropyl)indole in 10 biological samples (one blood; nine urine) from individuals suspected to have committed minor drug offences or people that are in drug treatment programmes. Further information on these cases is not available to allow further comment.

#### E4. Economic costs

Given the lack of data available on acute health emergencies and healthcare utilisation related to the use of 5-(2-aminopropyl)indole, it is not possible at this time to estimate whether the substance is associated with greater healthcare costs than other stimulant drugs.

## E5. Possible effects related to the cultural context, for example marginalisation

There is currently no data to be able to determine the impact of 5-(2-aminopropyl)indole in this area.

E6. Possible appeal of the new psychoactive substance to specific population groups within the general population

There is currently no data to be able to determine the possible appeal of 5-(2-aminopropyl)indole to specific population groups within the general population.

### Section F. Involvement of organised crime

F1. Evidence that criminal groups are systematically involved in production, trafficking and distribution for financial gain

No information has been received by Europol of evidence that criminal groups are systematically involved in production, trafficking and distribution of 5-(2-aminopropyl)indole for financial gain.

F2. Impact on the production, trafficking and distribution of other substances, including existing psychoactive substances as well as new psychoactive substances

Based on the information available to ECMDDA and Europol it does not appear that the production, trafficking and distribution of 5-(2-aminopropyl)indole impact on other existing psychoactive substances or new psychoactive substances.

#### F3. Evidence of the same groups of people being involved in different types of crime

No information has been received by Europol of evidence of the same groups of people being involved in different types of crime in connection with 5-(2-aminopropyl)indole.

F4. Impact of violence from criminal groups on society as a whole or on social groups or local communities (public order and safety)

No information has been received by Europol on incidents of violence in connection with 5-(2-aminopropyl)indole.

No information has been received by Europol on incidents of money laundering or the impact of organised crime on other socioeconomic factors in society in connection with 5-(2-aminopropyl)indole.

F6. Economic costs and consequences (evasion of taxes or duties, costs to the judicial system)

There is currently no data to be able to determine the impact of 5-(2-aminopropyl)indole in this area.

#### F7. Use of violence between or within criminal groups

No information has been received by Europol on incidents of violence in connection with 5-(2-aminopropyl)indole.

F8. Evidence of strategies to prevent prosecution, for example through corruption or intimidation

No information has been received by Europol on strategies to prevent prosecution in connection with 5-(2-aminopropyl) indole.

### References

- Alhambra, C., Castro, J., Chiara, J. L., Fernández, E., Fernández-Mayoralas, A., Fiandor, J. M., García-Ochoa, S. and Martín-Ortega, M. D. (2001), 'An improved two-resin method for the cleavage of tertiary amines from REM resin', *Tetrahedron Letters* 42(38), pp. 6675–6678.
- Ayres, T. C. and Bond, J. W. (2012), 'A chemical analysis examining the pharmacology of novel psychoactive substances freely available over the internet and their impact on public (ill)health: legal highs or illegal highs?', *BMJ Open* 2(4). doi:10.1136/bmjopen-2012-000977.
- Baron, M., Elie, M. and Elie, L. (2011), 'An analysis of legal highs: do they contain what it says on the tin?', *Drug Testing and Analysis* 3(9), pp. 576–581.
- Boyer, E. W. and Shannon, M. (2005), 'The serotonin syndrome', *New England Journal of Medicine* 352(11), pp. 1112–1120.
- Buznikov, G. A., Zherebchenko, P. G. and Chudakova, I. V. (1965), 'Effect of various indolyl alkyl amines on the motor cells of mollusk embryos and the vessels of the rabbit ear', *Byulleten Eksperimental'noi Biologii i Meditsiny* 59(5), pp. 59–63.
- Cerletti, A., Taeschler, M. and Weidmann, H. (1968), 'Pharmacologic studies on the structure–activity relationship of hydroxyindole alkylamines', *Advances in Pharmacology* (New York) 6(Pt. B), pp. 233–246.
- Elliott, S. P., Brandt, S. D., Freeman, S. and Archer, R. P. (2012), 'AMT (3-(2-aminopropyl)indole) and 5-IT (5-(2-aminopropyl)indole): an analytical challenge and implications for forensic analysis', *Drug Testing and Analysis* 5(3) pp. 196–202.
- EMCDDA and Europol (2013a), *EMCDDA–Europol Joint Report on a new psychoactive substance:* 5-(2-aminopropyl)indole, Joint Reports, Publications Office of the European Union, Luxembourg.
- EMCDDA and Europol (2013b), *EU drug markets report: a strategic analysis*, Publications Office of the European Union, Luxembourg.
- Guy, M., Freeman, S., Alder, J. F. and Brandt, S. D. (2008), 'The Henry reaction: spectroscopic studies of nitrile and hydroxylamine by-products formed during synthesis of psychoactive phenylalkylamines', *Central European Journal of Chemistry* 6(4), pp. 526–534.
- Herraiz, T. and Chaparro, C. (2006), 'Analysis of monoamine oxidase enzymatic activity by reversedphase high performance liquid chromatography and inhibition by beta-carboline alkaloids occurring in foods and plants', *Journal of Chromatography* A 1120(1–2), pp. 237–243.
- Hofmann, A. and Troxler, F. (1963), 'Nouveaux dérivés de l'indole et leur préparation', patent, FR1344579, issued 21.10.1963 to Sandoz S.A.
- Jenkins, T. E. and Sturmer, A. G. (2012), 'Compositions for reducing risks of adverse events caused by drug-drug interactions', patent, WO2012/122412, issued 13.09.2012 to Signature Therapeutics, Inc.
- Kanamori, T., Kuwayama, K., Tsujikawa, K., Miyaguchi, H., Iwata, Y. T. and Inoue, H. (2008), '*In vivo* metabolism of α-methyltryptamine in rats: identification of urinary metabolites', *Xenobiotica* 38(12), pp. 1476–1486.
- Kelleher, C., Christie, R., Lalow, K., Fox, J., Bowden, M. and O'Donnell, C. (2011), *An overview of new psychoactive substances and the outlets supplying them*, National Advisory Committee on Drugs, Dublin.
- Lessin, A. W., Long, R. F. and Parkes, M. W. (1965), 'Central stimulant actions of α-alkyl substituted tryptamines in mice', *British Journal of Pharmacology and Chemotherapy* 24(1), 49–67.
- LGC GmbH, (2012), 'Certificate of analysis for 5-(2-aminopropyl)indole hemisuccinate', release date: 15.10.2012. Available from: http://www.logical-standards.com/uploads/pdfs/english/CERT-LGCFOR1389.04-19501.pdf

- Martins, C. P. B., Freeman, S., Alder, J. F., Passie, T. and Brandt, S. D. (2010), 'The profiling of psychoactive tryptamine drug synthesis focusing on mass spectrometry', *Trends in Analytical Chemistry* 29(4), pp. 285–296.
- Maxwell, G. M. (1964), 'The effects of an indole derivative 6-(2'-aminopropyl indole) on the general and coronary haemodynamics of the intact dog', *Experientia* 20(9), pp. 526–527.
- Mixmag (2012), 'The Mixmag/Guardian drug survey', Mixmag, April, p. 28.
- National Poisons Information Service and Health Protection Agency (2012), *National Poisons Information Service Annual Report 2011/2012*, Health Protection Agency, London.
- Nichols, D. E. (1986), 'Studies of the relationship between molecular structure and hallucinogenic activity', *Pharmacology Biochemistry and Behavior* 24(2), pp. 335–e40.
- Ott, J. (1996), *Pharmacotheon: entheogenic drugs, their plant sources and history*, Natural Products Co., Kennewick, Washington.
- Schäper, J., Fehn, S. and Westphal F. (2013), 'Designer-drug 5-IT: a fatal case', *Toxichem Krimtech* 80(2), p. 112.
- Seetohul L.N. et al., (2012) 'Deaths associated with new designer drug 5-IT', *BMJ* 2012;345:e5625 doi: 10.1136/bmj.e5625
- Shulgin, A. T. and Shulgin, A. (1997), *TiHKAL: the continuation*, Transform Press, Berkeley, California, pp. 565–569.
- Snyder, H. R. and Katz, L. (1947), 'Alkylation of aliphatic nitro compounds with gramine: new synthesis of derivatives of tryptamine', *Journal of the American Chemical Society* 69(12), pp 3140–3142.
- Szara, S. (1961), '6-Hydroxylation: an important metabolic route for α-methyltryptamine', *Experientia* 17, pp. 76–77.
- Troxler, F., Harnisch, A., Bormann, G., Seemann, F. and Szabo, L. (1968), 'Synthesen von Indolen mit (2-Aminoäthyl)-, (2-Aminopropyl)-oder Alkanolamin-Seitenketten am Sechsring. 5. Mitt. über synthetische Indol-Verbindungen', *Helvetica Chimica Acta* 51(7), pp. 1616–1628.
- Van Wijngaarden, I., Den Hartog, J. A. J., Tulp, M. T. M. and Lobbezoo, M. W. (1988), 'Tertiary arylethyl amine derivatives having opiate-antagonistic activity', patent, EP0289070 A1, issued 02.11.1988 to Duphar International Research B.V.
- Wood, D. M., Davies, S., Puchnarewicz, M., Johnston, A. and Dargan, P. I. (2011), 'Acute toxicity associated with the recreational use of the ketamine derivative methoxetamine', *European Journal of Clinical Pharmacology* 68(5), pp. 853–856.
- Wood, D. M., Puchnarewicz, M., Johnston, A. and Dargan, P. I. (2012), 'A case series of individuals with analytically confirmed acute diphenyl-2-pyrrolidinemethanol (D2PM) toxicity', *European Journal of Clinical Pharmacology* 68(4), pp. 349–353.

Appendix

#### Details of seizures and collected samples of 5-(2-aminopropyl)indole (5-IT) reported to the EMCDDA and Europol

Date of seizure or collection	Amount and physical form	Seizing or collecting authority	Place of seizure or collection	Notes	Images
Denmark					
19/07/2012	One seizure of 5.1 g light brown powder	Customs	Haderslev	Powder was found in a small transparent bag and with a sticker: '5 g 5-IT, Research Chemical, Not for human consumption'. The bag was inside a 'standard' brown envelope, and without any sender. The post came from United Kingdom. Identification based on GC-MS, UPLC- TOF, H-NMR.	
Finland					
01/04/2012	One seizure of 1.1 g of a light brown powder	Customs	Helsinki	Seized in incoming mail. Identification based on NMR.	
Germany					
02/05/2012	1.35 g and a further 0.22 g together with traces of MDAI (together with other new psychoactive substances)	Police	Hannover	The accused stated that he has bought the substances via the internet from an online shop in the United Kingdom.	
12/11/2012	Brown glittery tablets (amount unknown at present)	Police	Bavaria	'Further fragmentary information on 5 additional cases of detection of 5-IT in sezizures [sic] of 1–10 tablets per case was reported by the Bavarian Police and one case of 1 gram 5-IT.'	
Hungary ( <sup>21</sup> )					
04/2012	2.4 g of a beige powder	Police	Tapolca	Confirmed as 5-(2-aminopropyl)indole	
04/2012	Residues on paper, liquid in syringe (0.75 ml)	Police	Debrecen	Confirmed as 5-(2-aminopropyl)indole	
04/2012	2.2 g of a brown powder	Police	Szombathely	Confirmed as 5-(2-aminopropyl)indole	
05/2012	Residues on spoon	Police	Szentes	Confirmed as 5-(2-aminopropyl)indole	
05/2012	10.2 g of a brown powder	Police	Tata	Confirmed as 5-(2-aminopropyl)indole	

(21) The Forensic Institute of the National Tax and Customs Administration of Hungary reported no seizures of 5-(2-aminopropyl)indole.

Date of seizure or collection	Amount and physical form	Seizing or collecting authority	Place of seizure or collection	Notes	Images
06/2012	0.2 g of a light-brown powder	Police	Szigetvár	Confirmed as 5-(2-aminopropyl)indole	
06/2012	7 beige tablets with 'Lexus' logo, also containing, methylthienyl- propamine and caffeine	Police	Kiskőrös	Confirmed as 5-(2-aminopropyl)indole. Weight of tablets: 0.285 g, diameter: 8.10 mm, thickness: 5.8 mm. The identification was carried out by TLC and GC/MS based on the laboratory's 'own' reference materials (their structure was confirmed by NMR).	00
07/2012	0.2 g of brown powder	Police	Esztergom	Confirmed as 5-(2-aminopropyl)indole	
08/2012	97.3 g of a brown powder, residues on digital scale	Police	Szigetvár	In this case the investigation confirmed the fact of dealing both new psychoactive substances (according to schedule 'C' Gov. Decree 66/2012) and illicit drugs (covered by the illicit drugs definition of the Penal Code). Mail delivery and selling from the flat was also confirmed. The business covered the whole country and did not concentrate on the area of Szigetvár.	
09/2012	4.1 g of light brown powder	Police	Eger	Confirmed as 5-(2-aminopropyl)indole	
10/2012	0.3 g of light brown powder	Police	Debrecen	Confirmed as 5-(2-aminopropyl)indole	
12/2012	0.1 g of brown powder	Police	Szekszárd	Confirmed as 5-(2-aminopropyl)indole	
Netherlands					
Not available	20.5 kg	Customs		Not available	
Sweden					
	33 seizures incorporating 36.33 g powder and 54 tablets.	Police		The first seizure comprising 13 g beige powder was seized by the police 16/05/2012 in Ornsköldsvik city with identification based on GC-MS, GC-IRD and NMR. Examples of seized tablets: one type of tablet in 6 materials. These are blue, green melange; round and curved with border; diameter 9.0 mm, width 4.0 mm, weight 0.25 g. Another type of tablet that occurred only in one material: brown, glittery tablet; round and flat and scored; diameter 6.0 mm, width 2.9 mm, weight 0.10 g.	
	Four seizures in total, comprising: three seizures of a brown powder weight a total of 11.07 g. One seizure of five tablets	Customs	Arlanda Airport, Sweden	The three packages containing powder were from Spain. The package containing tablets were sent from United Kingdom.	Image: Start / 5_20.       Image: Start / 5_20.

United Kingdom

Date of seizure or collection	Amount and physical form	Seizing or collecting authority	Place of seizure or collection	Notes	Images
04/2012	500 mg brown powder	State's Analyst Guernsey	Purchased from the Internet	Confirmed as 5-(2-aminopropyl)indole succinate by NMR.	Image: state of the state o
05/2012	Pale brown powder	TicTac Ltd	Purchased from Internet GBP 22.50 for 500 mg	Product label stated '5-IT' '500mg' 'NOT FOR HUMAN CONSUMPTION'. Analysis by GCMS. Molecular formula confirmed by High Res MS. Confirmed as 5-(2-aminopropyl)indole succinate by proton NMR.	
09/06/2012	One seizure of 116 packets. Blue unmarked tablet in packet	Police	Edinburgh, Scotland	During the police investigation of one of the fatal cases from the United Kingdom where the presence of 5-(2-aminopropyl) indole was confirmed, the police were informed that the product consumed by the deceased had been purchased at a 'head shop' in Edinburgh. Police executed a search warrant at the Edinburgh premises and recovered a large quantity of items (160 productions) including bulk quantities of powders, herbal material and packaged products. One of the items submitted to the Forensic Science Laboratory contained 116 yellow packages labelled 'BENZO FURY' with a graphic displaying the structure of 5-APB. Four of these packages, selected at random, were examined and each found to contain a single blue unmarked biconvex tablet which were each analysed and found to contain 5-(2-aminopropyl))indole. Other items of interest recovered from the 'head shop' were: yellow capsules labelled 'benzofury' found to contain brown powder containing 5/6-APB; 31 g of brown powder found to contain 5/6-APB; 174 packages (98 of one type and 76 of a second type) each containing 1 g of crystalline substance identified as methylthienylpropamine (MPA).	<image/>
08/09/2012	One seizure of seven red and white gelatine capsules with no markings on them. Also contained diphenyl prolinol (D2PM)	Customs	Guernsey	The Guernsey Border Agency seized the capsules along with a number of Class B substances from a person arriving on the Island. Analysis was carried out by the Guernsey States Analyst.	
Norway					
17/04/2012	One seizure of 1 g in a small bag with zip-lock	Customs	Gardermoen, Oslo Airport	Identified with MS only.	S         Minus: 5-IT / 5-(2- Amingscopylindade           CAS: 3784-30-3         CAS: 3784-30-3           R02, 102, 113, 113, 113, 113, 113, 113, 113, 11

# ANNEX 2 Study examining the inhibition of human monoamine oxidase (MAO) by the new psychoactive substance 5-(2-aminopropyl)indole (5-IT)

Dr Tomás Herraiz and Dr Simon Brandt

# Introduction

Following an examination of the available information on 5-(2-aminopropyl)indole (5-IT) (<sup>1</sup>), on 3 October 2012 the EMCDDA and Europol launched a Joint Report on the substance. It was presented to the Council of the European Union, the European Commission and the European Medicines Agency on 12 December 2012 (<sup>2, 3</sup>).

Consequently, a Technical report will be prepared as a matter of priority within a tight deadline in order to be available for the risk assessment as requested by the Council of the European Union. As identified in the Joint Report, there is a lack of information on the pharmacology and toxicology of 5-(2-aminopropyl)indole. However, a single study published in the 1960s indicated that the substance may act as an inhibitor of monoamine oxidase (Cerletti et al., 1968). In some of the non-fatal intoxications and deaths associated with 5-(2-aminopropyl)indole that have been reported, symptoms typical of monoaminergic toxicity have been noted. These include hyperthermia along with dilated pupils, sweating, increased heart rate, high blood pressure, agitation, restlessness, disorientation and anxiety. The purpose of the contract therefore is to conduct in vitro studies on 5-(2-aminopropyl)indole to investigate its effects on monoamine oxidase in order to inform the risk assessment.

 For the purpose of this report the abbreviation '5-IT' is used interchangeably with '5-(2-aminopropyl)indole'.

# **Objectives of the study**

Experimental work was conducted to determine and evaluate the effect of 5-(2-aminopropyl)indole (5-IT) on the human monoamine oxidase (MAO) enzyme. In vitro assays included the use of recombinant MAO enzymes and kynuramine as substrate. Following incubation, the assays were analysed using previously validated methods based on the analysis of the reaction products by HPLC coupled to Diode Array Detector (DAD) and fluorescence detection. The two isoenzymes MAO-A and -B were considered. The inhibition parameters,  $IC_{50}$  (concentration of inhibitor that produce 50 % inhibition) and K<sub>i</sub> (dissociation constant of enzyme and inhibitor), were determined using different concentrations of substrate and inhibitor and appropriate equations. Inhibition of MAO-A by known inhibitors was also evaluated and the inhibition parameters  $(IC_{50})$  determined. In addition, experimental work was undertaken on the mode of binding of 5-IT, its mechanism of inhibition and selectivity.

# Experimental

Recombinant human monoamine oxidase-A and B were obtained from Gentest BD biosciences (Woburn, MA, USA). Kynuramine dihydrobromide, 4-hydroxyquinoline, harmaline, clorgyline, *R*-deprenyl, toloxatone (5-(hydroxymethyl)-3-(3methylphenyl)-2-oxazolidinone), and moclobemide (4-chloro-N-[2-(4-morpholinyl)ethyl]benzamide) were purchased from Sigma-Aldrich. 5-IT hemisuccinate (5-API hemisuccinate; 5-(2-aminopropyl)indole hemisuccinate) was purchased from LGC standards. All test compounds were dissolved in milli-q ultrapure water and diluted appropriately in 100 mM phosphate buffer pH 7.4.

<sup>(&</sup>lt;sup>2</sup>) OJ L 127, 20.5.2005, p. 32.

<sup>(3)</sup> EMCDDA and Europol (2012), EMCDDA-Europol Joint Report on a new psychoactive substance: 5-(2-aminopropyl)indole, Publications Office of the European Union, Luxembourg.

### Monoamine oxidase assays (MAO-A and B)

The enzymatic activity of human MAO isozymes was studied using protein fractions containing this enzyme by using kynuramine as a non-selective substrate (Herraiz and Chaparro, 2006). The reaction velocity v ( $\mu$ M/min) was obtained from oxidative deamination of kynuramine to form under the conditions of the assay 4-hydroxyquinoline that was analysed by HPLC-DAD and its concentration calculated from a calibration curve of peak area ( $\lambda$  at 320 nm) against concentration (Herraiz and Caparro, 2006). To carry out the assay, protein fractions containing MAO-A or B were diluted to the desired concentrations in 100 mM potassium phosphate buffer (pH 7.4). A 0.2 ml reaction mixture containing 0.01-0.02 mg/ml protein and 0.25 mM kynuramine in 75 mM potassium phosphate (pH 7.4) was incubated at 37 °C for 40 min. After incubation the reaction was stopped by the addition of 2N NaOH (75 µl), followed by the addition of 70 % perchloric acid (25 µl), and the sample centrifuged (10000 x g) for 6 min. An aliquot of the supernatant (20 µl) was injected into the HPLC and the deamination products of kynuramine formed during the enzymatic reaction determined by RP-HPLC-DAD and fluorescence detection.

# MAO-A and -B inhibition studies with 5-IT and other inhibitors

MAO-A or -B enzymes were incubated as above with kynuramine as a substrate and added with increasing concentrations of 5-IT or other inhibitors of MAO-A and B at the desired concentration in phosphate buffer (pH 7.4), and incubated at 37 °C for 40 min, as above.  $IC_{50}$  values (concentration of inhibitor producing 50 % inhibition of enzymatic activity) were calculated by fitting (% inhibition vs. concentration of inhibitor) to non-linear regression curves or by linear regression of inhibition (%) against the log of substrate concentration. Assays were carried out at least in duplicate.

Kinetic constant of Michaelis-Menten ( $K_m$ ) and the maximum velocity ( $V_{max}$ ) were obtained from nonlinear regression analysis (velocity vs. concentration) using different concentrations of substrate. The mechanism of MAO inhibition by 5-IT was assessed experimentally by obtaining the corresponding double reciprocal Lineweaver-Burk plots of the enzyme activity at different concentrations of substrate and inhibitor. The secondary plot of the slope from the double reciprocal curves versus the concentration of inhibitor was used to calculate K<sub>i</sub> (inhibition constant) values. Kinetic assays were carried out at least in duplicate.

To determine the type of binding of 5-IT to MAO-A (i.e. reversible or irreversible inhibition), MAO-A (0.025 mg/ml

protein) in 100 mM phosphate buffer (pH 7.4) was incubated at 37  $^{o}$ C for 30 min with or without (control) 5-IT (100  $\mu$ M), and then centrifuged (15000 x g, 15 min) to pellet the protein, that was washed with 100 mM phosphate buffer and the procedure repeated three times. Finally, the enzyme was re-suspended in phosphate buffer and used to measure MAO activity, as above. Assays were carried out at least in duplicate.

### Chromatographic analysis by RP-HPLC

The analysis of the kynuramine deamination product 4-hydroxyquinoline was accomplished by RP-HPLC-DAD and fluorescence detection using an HPLC 1050 (Hewlett Packard) provided with a 1100 DAD (Agilent) and a 1046A-fluorescence detector (Hewlett Packard). A 150 mm x 3.9 mm, 4  $\mu$ m, Nova-pak C18 column (Waters, Milford, MA, USA) was used for separation. Chromatographic conditions were: 50 mM ammonium phosphate buffer (pH 3) (buffer A) and 20 % of A in acetonitrile (buffer B). Gradient programmed from 0 % (100 % A) to 32 % B in 8 min and then 90 % B at 10 min. The flow rate was 1 ml/min, the column temperature was 40 °C and the injection volume was 20  $\mu$ l.

## Results

### A) In vitro inhibition of human MAO-A by 5-IT

Enzymatic reactions were carried out at different concentrations of substrate and the results of the enzyme activity against the concentration of substrate fitted to nonlinear regression analysis to plot Michaelis-Menten curves (Figure 1). The reaction velocity v ( $\mu$ M/min) was obtained from the deamination of kynuramine by MAO-A to form 4-hydroxyquinoline. In that way, calculated values of V<sub>max</sub> of 0.8 ± 0.02  $\mu$ M/min and K<sub>m</sub> of 61.88 ± 4.6  $\mu$ M were obtained for MAO-A and kynuramine. Subsequently, inhibition of human MAO-A by the substance 5-(2-aminopropyl)indole (5-IT) was studied in presence of kynuramine as the substrate (250  $\mu$ M). The profile is shown in Figure 2, and it clearly suggests that 5-IT is an *in vitro* inhibitor of the human MAO-A with an IC<sub>50</sub> value of 1.6 ± 0.1  $\mu$ M.

### FIGURE 1

Michaelis-Menten curve of kynuramine deamination to form 4-hydroxyquinole by MAO-A (0.01 mg/ml MAO-A protein and kynuramine in 0.2 ml phosphate buffer. 37 °C, 40 min)

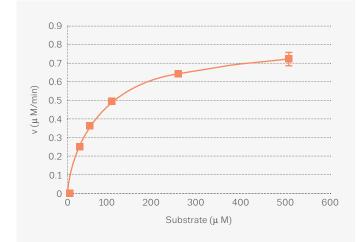
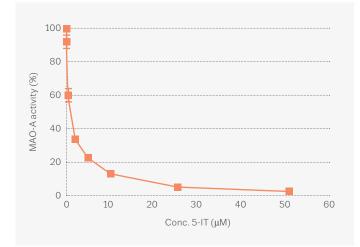


FIGURE 2 Inhibition of human MAO-A in presence of 5-IT

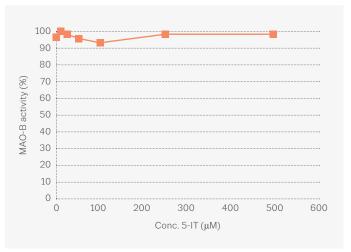


### B) In vitro inhibition of human MAO-B by 5-IT

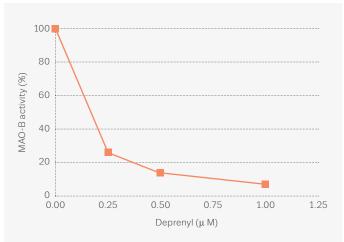
Inhibition of human MAO-B by the substance 5-IT was studied in the presence of kynuramine as substrate (250  $\mu$ M). The profile obtained is shown in Figure 3 and clearly shows that 5-IT was devoid of activity as an inhibitor of recombinant human MAO-B. Indeed, in the range used (0–500  $\mu$ M, 5-IT) no inhibition of MAO-B was detected. Instead, under the same conditions, R-deprenyl, a selective inhibitor of MAO-B, highly inhibited this enzyme at sub-micromolar concentrations (Figure 4). As a result of these data, no further studies were carried out with MAO-B isoenzyme and 5-IT.

### FIGURE 3

Activity of human MAO-B in presence of 5-IT





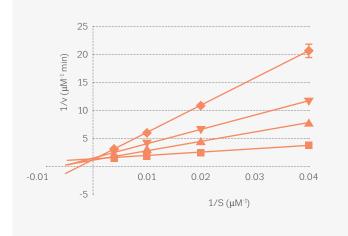


# C) Kinetic study of human MAO-A inhibition and determination of Ki (inhibition constant) values

As 5-IT was an inhibitor of human MAO-A, kinetic assays corresponding to the activity of this enzyme in the presence of increasing concentrations of 5-IT (0–2  $\mu$ M) were accomplished by using various concentration of substrate. The corresponding double reciprocal curves (i.e. Lineweaver-Burk plots) were obtained experimentally and are given in Figure 5, showing that 5-IT is a competitive inhibitor of MAO-A. Thus, in the presence of increasing concentrations of 5-IT, the enzyme had similar V<sub>max</sub> (velocity in high concentrations of substrate) whereas  $K_m$  increased with the concentration of inhibitor. The inhibition constant K<sub>i</sub> (dissociation constant of the enzyme-inhibitor complex) was calculated from a secondary plot of the slopes of curves in Figure 5 against the concentration of

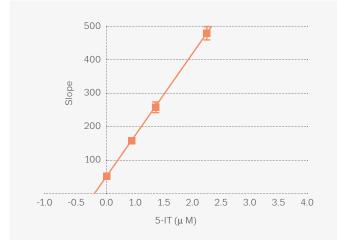
### FIGURE 5

Lineweaver-Burk plot of the MAO-A enzymatic reaction in presence of increased concentrations of 5-IT and kynuramine used as substrate. Control without 5-IT ( $\blacksquare$ ); 0.5 µM 5-IT ( $\blacktriangle$ ); 1 µM 5-IT ( $\blacktriangledown$ ); 2 µM 5-IT ( $\blacklozenge$ )



#### FIGURE 6

Secondary plot of slope of the curves of Lineweaver-Burk plot against the concentration of 5-IT as an inhibitor that was used to calculate  $K_{\rm c}$ 

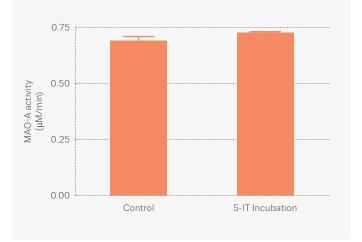


inhibitor giving a value of  $K_{_{\!\!1}}$  of 0.25  $\mu M$  (Figure 6) (intercept on the x-axis).

On the other hand, as the inhibition of 5-IT over MAO-A is competitive and the inhibitor is reversible (see below), the equation of Cheng-Prusoff (i.e.  $IC_{50} = K_1 (1 + S/K_m)$  could be used to determine  $K_1$  from the  $IC_{50}$  and  $K_m$  values (Cheng and Prusoff, 1973). The  $K_1$  obtained was 0.32  $\mu$ M which is in good agreement with the one calculated experimentally from the double reciprocal curves and secondary plot (Figures 5 and 6).

### FIGURE 7

Human MAO-A (0.025 mg/ml, protein conc.) was incubated in duplicate with 0 or 100  $\mu$ M 5-IT at 37 °C, 30 min. The 5-IT removed through successive washing and centrifugation and then enzymatic assay was conducted



### D) Type of binding (reversibility) of 5-IT with MAO-A

Following incubation of the enzyme MAO-A with 5-IT, and after washing to completely remove the 5-IT, the activity of the enzyme was fully recovered when compared with a control incubated in absence of 5-IT. Therefore, 5-IT binds to MAO-A under a reversible type of binding (Figure 7).

# E) Inhibition of MAO-A by substances used as reference and established inhibitors

Experimental data of the substance 5-IT as an inhibitor of MAO-A were compared with data obtained from other known inhibitors. For that, several substances including established inhibitors of MAO-A were studied under the experimental conditions used here. Clorgyline, a well-known irreversible inhibitor of MAO-A, demonstrated strong inhibition of human MAO-A with an IC<sub>50</sub> under the experimental conditions used of 16 ± 2.6 nM (Figure 8). Similarly, the β-carboline harmaline, that is a reversible and potent inhibitor of MAO-A provided an IC<sub>50</sub> of 20 nM (Figure 9).

## FIGURE 8 Inhibition of MAO-A by clorgyline

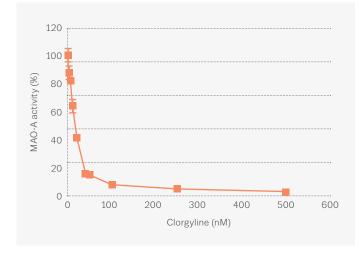
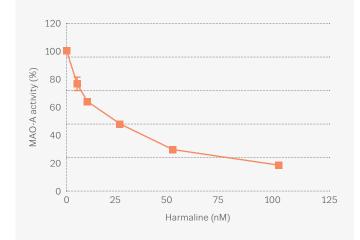


FIGURE 9 Inhibition of MAO-A by harmaline



Toloxatone (Humoryl), an antidepressant launched in 1984 for the treatment of depression and which acts as a selective reversible inhibitor of MAO-A (Berlin et al., 1990) gave an  $IC_{50}$  of  $6.71 \pm 0.42 \,\mu$ M (Figure 10). Finally, moclobemide, another antidepressant that is authorised as a medicinal product in some countries and also a selective reversible MAO-A inhibitor, gave a poor inhibition of MAO-A *in vitro* with a  $IC_{50}$  value higher than 500  $\mu$ M in our assay system (Figure 11). Results obtained with moclobemide suggest that it may be a poor inhibitor of MAO-A *in vitro* although a good inhibitor of MAO-A *in vivo*, probably resulting from a metabolite of the substance (Kettler et al., 1990; Fritze et al., 1989).

### FIGURE 10 Inhibition of MAO-A by toloxatone

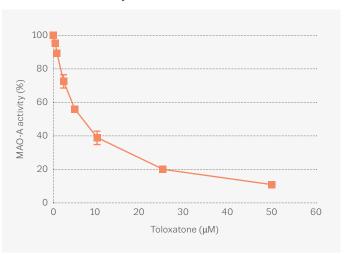
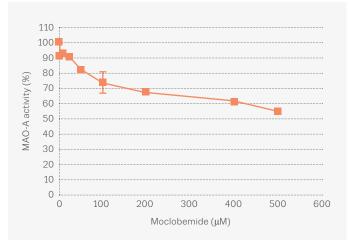


FIGURE 11 Inhibition of MAO-A by moclobemide



According to the Cheng-Prusoff equation, the K<sub>i</sub> obtained for the mentioned compounds were 0.016  $\mu$ M (clorgyline), 0.004  $\mu$ M (harmaline), and 1.34  $\mu$ M (toloxatone), respectively. Results obtained for harmaline and toloxatone were in good agreement with previous reports (Herraiz et al., 2010; Strolin Benedetti et al., 1983).

### TABLE 1

MAO-A inhibition values of compounds

Compound	IC <sub>50</sub> (μΜ)	Κ <sub>i</sub> (μΜ)	K <sub>i</sub> (μM) from IC <sub>50</sub>
5-(2-Aminopropyl)indole (5-IT)	1.6	0.25	0.32
Clorgyline	0.016	—	0.016
Harmaline	0.020	—	0.004
Toloxatone	6.7	—	1.3
Moclobemide	>500	—	—

# Discussion

The results indicate that 5-IT is an inhibitor of human MAO-A (K<sub>i</sub> of 0.25  $\mu$ M) (Table 1). Nevertheless, this value suggests that its potency as a MAO-A inhibitor is at least 10 times lower than that of clorgyline (i.e. K<sub>i</sub> 0.016  $\mu$ M) that is an irreversible inhibitor of this enzyme. It is also lower than that of the  $\beta$ -carboline harmaline that is also a potent reversible inhibitor of MAO-A (IC<sub>50</sub> of 1.6  $\mu$ M for 5-IT vs. 0.020  $\mu$ M for harmaline). However, 5-IT was apparently a more potent inhibitor *in vitro* than toloxatone and moclobemide. It is known that MAO-A inhibitors and antidepressants working as MAO inhibitors result in an increase of serotonin levels *in vivo*. It cannot be ruled out that recreational use of 5-IT could elevate serotonin levels by itself or in combination with other substances.

These results indicate that 5-IT is a highly selective inhibitor of MAO-A, which is a property also shared by  $\alpha$ -methyl-tryptamine (Tipton et al., 1982). Although the 5-IT structure contains a phenethylamine moiety it did not inhibit MAO-B. The ability of 5-IT to potentiate the hypertensive effects ('cheese effect') related to consumption of tyramine containing-foods cannot be fully excluded (Finberg & Gillman, 2011).

In a previous report, Cerletti et al., (1968) studied the inhibition of MAO by 5-IT and its positional isomers. These authors reported a value of  $IC_{50}$  of 22  $\mu$ M for 5-IT which was higher (i.e. less potent as an inhibitor) than the value reported here. Those differences might be attributed to the different assays as well as enzyme sources and fractions used. The assay of Cerletti et al., was based on the ability of guinea pig liver homogenate to uptake oxygen in an assay that used serotonin as the substrate of MAO, whereas recombinant human MAO enzymes and kynuramine deamination were used in the current study. In the same study, Cerletti et al. (1968) reported an antagonist effect of pentylenetetrazole/ reserpine (an antihypertensive drug) that might also be related

to MAO inhibition. Previous results of Cerletti et al. (1968) and those reported here point to 5-IT as a selective inhibitor of MAO-A in the low micromolar range. Those results suggest that 5-IT by itself or in combination with other substances could potentiate serotonergic effects. However, further pharmacological and *in vivo* studies are needed to clarify this action and its relevance to the toxicological effects of 5-IT.

# Conclusions

The results from this study lead to the following conclusions concerning 5-(2-aminopropyl)indole (5-IT):

- 1. 5-IT is an inhibitor of MAO-A with an IC  $_{_{50}}$  of 1.6  $\mu M$  and K  $_{_{i}}$  of 0.25  $\mu M.$
- 2. 5-IT is a reversible inhibitor of MAO-A.
- 3. 5-IT is a competitive inhibitor of MAO-A.
- 4. 5-IT is a highly selective inhibitor of MAO-A, and does not inhibit MAO-B.
- 5. Under the experimental conditions used here, other established inhibitors of MAO-A and antidepressants provided the following IC<sub>50</sub> values: clorgyline 0.016  $\mu$ M, harmaline 0.020  $\mu$ M, toloxatone 6.7  $\mu$ M and moclobemide >500  $\mu$ M. In other words, 5-IT was less potent than clorgyline and harmaline and more potent than toloxatone and moclobemide.

In summary, 5-IT is a relatively potent, reversible and selective inhibitor of MAO-A *in vitro*. In this regard it might increase monoamine levels, particularly serotonin. However, in order to clarify the significance of these results, further pharmacological and *in vivo* studies are needed to demonstrate MAO-A inhibition *in vivo* as well as an increase of serotonin and potential monoaminergic toxicity due to the use of 5-IT–containing drugs.

## References

- Berlin, I., Zimmer, R., Thiede, H. M., Payan, C., Hergueta, T., Robin, L. and Puech, A. J. (1990), 'Comparison of the monoamine oxidase inhibiting properties of two reversible and selective monoamine oxidase-A inhibitors moclobemide and toloxatone, and assessment of their effect on psychometric performance in healthy subjects', *British Journal of Clinical Pharmacology* 30(6), pp. 805–816.
- Cerletti, A., Taeschler, M. and Weidmann, H. (1968), 'Pharmacologic studies on the structure–activity relationship of hydroxyindole alkylamines', *Advances in Pharmacology* (New York) 6 (Pt B), pp. 233–246.
- Cheng, Y.-C. and Prusoff, W. H. (1973), 'Relationship between the inhibition constant (K<sub>i</sub>) and the concentration of inhibitor which causes 50 per cent inhibition (I50) of an enzymatic reaction', *Biochemical Pharmacology* 22(23), pp. 3099–3108.
- Finberg, J. P. and Gillman, K. (2011), 'Selective inhibitors of monoamine oxidase type B and the "cheese effect", *International Review of Neurobiology* 100, pp. 169–190.
- Fritze, J., Laux, G., Sofic, E., Koronakis, P., Schoerlin, M. P., Riederer, P. and Beckmann, H. (1989), 'Plasma moclobemide and metabolites: lack of correlation with clinical response and biogenic amines', *Psychopharmacology* (Berl) 99(2), pp. 252–256.
- Herraiz, T. and Chaparro, C. (2006), 'Analysis of monoamine oxidase enzymatic activity by reversedphase high performance liquid chromatography and inhibition by beta-carboline alkaloids occurring in foods and plants', *Journal of Chromatography* A 1120(1–2), pp. 237–243.
- Herraiz, T., González, D., Ancín-Azpilicueta, C., Arán, V. J. and Guillén, H. (2010), 'β-Carboline alkaloids in Peganum harmala and inhibition of human monoamine oxidase (MAO)', *Food and Chemical Toxicology* 48(3), pp. 839–845.
- Kettler, R., Da Prada, M. and Burkard, W. P. (1990), 'Comparison of monoamine oxidase-A inhibition by moclobemide *in vitro* and ex vivo in rats', *Acta psychiatrica Scandinavica*, Supplementum 82(360), pp. 101–102.
- Provost, J. C., Funcbrentano, C., Rovel, V., Destanque, J., Ego, D. and Jaillon, P. (1992), 'Pharmacokinetic and pharmacodynamic interaction between toloxatone, a new reversible monoamine oxidase-A inhibitor, and oral tyramine in healthy subjects', *Clinical Pharmacology and Therapeutics* 52(4), pp. 384–393.
- Strolin Benedetti, M., Boucher, T. and Fowler, C. J. (1983), 'The deamination of noradrenaline and 5-hydroxytryptamine by rat brain and heart monoamine oxidase and their inhibition by cimoxatone, toloxatone and MD 770222', *Naunyn-Schmiedeberg's Archives of Pharmacology* 323(4), pp. 315–320.
- Tipton, K. F., McCrodden, J. M., Kalir, A. S. and Youdim, M. B. H. (1982), 'Inhibition of rat liver monoamine oxidase by alpha-methyl- and N-propargil-amine derivatives', *Biochemical Pharmacology* 31(7), pp. 1251–1255.

# **Council Decision**

Council Implementing Decision 2013/496/EU of 7 October 2013 on subjecting 5-(2-aminopropyl)indole to control measures

THE COUNCIL OF THE EUROPEAN UNION,

Having regard to the Treaty on the Functioning of the European Union,

Having regard to Council Decision 2005/387/JHA of 10 May 2005 on the information exchange, risk-assessment and control of new psychoactive substances (<sup>1</sup>), and in particular Article 8(3) thereof,

Having regard to the proposal of the European Commission,

Whereas:

(1) A Risk Assessment Report on the new psychoactive substance 5-(2-aminopropyl) indole was drawn up in accordance with Article 6 of Decision 2005/387/JHA by the extended Scientific Committee of the European Monitoring Centre for Drugs and Drug Addiction (EMCDDA) during a special session, and was subsequently submitted to the Commission and to the Council on 16 April 2013.

(2) The substance 5-(2-aminopropyl)indole is a synthetic derivative of indole substituted at the phenyl side of the indole ring system. It appears to be a stimulant substance that may also have hallucinogenic effects. 5- (2-aminopropyl)indole has been found mostly in powder form but also in tablet and capsule form. It is commercially available on the internet and from 'head shops', marketed as a 'research chemical'. It has also been detected in samples of a product sold as a 'legal high' called 'Benzo Fury', and in tablets resembling ecstasy.

(3) The existing information and data suggest that the acute toxicity of 5-(2-aminopropyl) indole can provoke adverse effects in humans, such as tachycardia and hyperthermia, and may also cause mydriasis, agitation and tremor. 5-(2- aminopropyl)indole may interact with other substances, including medical products and stimulants that act on the monoaminergic system. The specific physical effects of 5-(2-aminopropyl)indole in humans are difficult to determine because there are no published studies assessing its acute and chronic toxicity, its psychological and behavioural effects, or dependence potential, and because of the limited information and data available.

(4) There have been a total of 24 fatalities registered in four Member States from April to August 2012, in relation to which 5-(2-aminopropyl)indole alone, or in combination with other substances, was detected in post-mortem samples. While it is not possible to determine with certainty the role of 5-(2-aminopropyl)indole in all of the fatalities, in some cases it has been specifically noted in the cause of death. If this new psychoactive substance were to become more widely available and used, the implications for individual and public health could be significant. There is no information available on the social risks posed by 5-(2-aminopropyl)indole.

(5) Nine European countries have reported to the EMCDDA and to the European Police Office (Europol) that they reported detection of 5-(2-aminopropyl)indole. No prevalence data is available on the use of 5-(2-aminopropyl)indole, but the limited information that exists suggests that it may be consumed in similar environments as other stimulants, such as in the home, in bars and nightclubs or at music festivals.

(6) There is no information that suggests that 5-(2-aminopropyl)indole is manufactured in the Union, and there is no evidence suggesting the involvement of organised crime in the manufacture, distribution or supply of this new psychoactive substance.

(7) The substance 5-(2-aminopropyl)indole has no known, established or acknowledged medical value or use, and there is no marketing authorisation covering this new psychoactive substance in the Union. Apart from its use as an analytical reference standard and in scientific research, there is no indication that it is being used for other purposes.

(8) The substance 5-(2-aminopropyl)indole has not been, nor is it currently, under assessment by the United Nations system, as defined in Decision 2005/387/JHA. Two Member States control this new psychoactive substance under their national legislation by virtue of their obligations under the 1971 United Nations Convention on Psychotropic Substances. Five European countries apply national legislation on new psychoactive substances, dangerous goods or medicines to control 5-(2-aminopropyl)indole.

(9) The Risk Assessment Report reveals that there is limited scientific evidence available on 5-(2-aminopropyl)indole and points out that further research would be needed to determine the health and social risks that it poses. However, the available evidence and information provides sufficient ground for subjecting 5-(2-aminopropyl)indole to control measures across the Union. As a result of the health risks that it poses, as documented by its detection in several reported fatalities, of the fact that users may unknowingly consume it, and of the lack of medical value or use, 5-(2-aminopropyl)indole should be subjected to control measures across the Union.

(10) Since six Member States already control 5-(2-aminopropyl)indole by means of different types of legislative provisions, subjecting this substance to control measures across the Union would help avoid the emergence of obstacles to cross-border law enforcement and judicial cooperation, and protect users from the risks that its consumption can pose.

(11) Decision 2005/387/JHA reserves to the Council implementing powers to enable the provision of a quick, expertise-based response at Union level to the emergence of new psychoactive substances detected and reported by the Member States, by means of submitting those substances to control measures across the Union. As the conditions and procedure for triggering the exercise of such implementing powers have been met, an implementing decision should be adopted in order to put 5-(2-aminopropyl)indole under control across the Union,

### HAS ADOPTED THIS DECISION:

#### Article 1

The new psychoactive substance 5-(2-aminopropyl)indole is hereby subjected to control measures across the Union.

### Article 2

By 13 October 2014, Member States shall take the necessary measures, in accordance with their national law, to subject 5-(2- aminopropyl)indole to control measures and criminal penalties, as provided for under their legislation complying with their obligations under the 1971 United Nations Convention on Psychotropic Substances.

### Article 3

This Decision shall enter into force on the twentieth day following that of its publication in the *Official Journal of the European Union*.

Done at Luxembourg, 7 October 2013.

For the Council The President J. BERNATONISE

3-TFMPP3-trifluoro4-APB4-(2-amin5-APB5-(2-amin5-IT5-(2-amin6-APB6-(2-amin6-IT6-(2-aminAM-22011-[(5-fluorAMTalpha-metaMTactive phaBZP1-benzylpCASChemicalCI-MSchemicalD2PMdiphenylpDecisionCouncil Don the infocontrol of pha	opropyl)indole methylphenylpiperazine opropyl)benzofuran opropyl)benzofuran opropyl)indole opropyl)indole opropyl)indole
4-APB4-(2-amin5-APB5-(2-amin5-IT5-(2-amin6-APB6-(2-amin6-IT6-(2-aminAM-22011-[(5-fluorAM-2201alpha-metAMTactive phaBZP1-benzylpCASChemicalCI-MSchemicalD2PMdiphenylpDecisionCouncil DAmetodCouncil DCouncil D <t< td=""><td>opropyl)benzofuran opropyl)benzofuran opropyl)indole opropyl)benzofuran opropyl)indole opentyl)-1H-indol-3-yl]-(naphthalen-1-</td></t<>	opropyl)benzofuran opropyl)benzofuran opropyl)indole opropyl)benzofuran opropyl)indole opentyl)-1H-indol-3-yl]-(naphthalen-1-
5-APB5-(2-amin5-IT5-(2-amin6-APB6-(2-amin6-IT6-(2-aminAM-22011-[(5-fluor yl))methanAMTalpha-met indole)APIactive phaBZP1-benzylpCASChemicalCI-MSchemical in pon the info con the infoDecisionCouncil D on the info	opropyl)benzofuran opropyl)indole opropyl)benzofuran opropyl)indole opentyl)-1H-indol-3-yl]-(naphthalen-1-
5-IT5-(2-amin 6-(2-amin 6-(2-amin 6-(2-amin 6-(2-amin (2-amin AM-2201AM-22011-((5-fluor yl))methan alpha-met indole)AMTalpha-met indole)APIactive phat active phat 1-benzylpCASChemical cl-MSD2PMdiphenylp methanolyDecisionCouncil D on the information	opropyl)indole opropyl)benzofuran opropyl)indole opentyl)-1H-indol-3-yl]-(naphthalen-1-
6-APB6-(2-amin 6-(2-amin d-(2-amin)6-IT6-(2-amin) (2-amin)AM-22011-[(5-fluor) yl)methanAMTalpha-metindole)APIactive phat active phatBZP1-benzylpCASChemical in diphenylpD2PMdiphenylp methanolyDecisionCouncil D on the information of the phat council of the phat	opropyl)benzofuran opropyl)indole opentyl)-1H-indol-3-yl]-(naphthalen-1-
6-IT6-(2-amin 6-(2-amin yl)methanAM-22011-[(5-fluor yl)methanAMTalpha-met indole)APIactive pha active phaBZP1-benzylp CASCI-MSchemical 	opropyl)indole opentyl)-1H-indol-3-yl]-(naphthalen-1-
AM-22011-[(5-fluor yl)methanAMTalpha-met indole)APIactive phaBZP1-benzylpCASChemicalCI-MSchemical in pmethanol)D2PMdiphenylp 	opentyl)-1H-indol-3-yl]-(naphthalen-1-
AMT alpha-met indole) API active pha BZP 1-benzylp CAS Chemical CI-MS chemical i D2PM diphenylp methanoly Decision Council Don the info	
APIactive phaBZP1-benzylpCASChemicalD2PMdiphenylp methanolyDecisionCouncil D on the info council of	
BZP     1-benzylp       CAS     Chemical       CI-MS     chemical       D2PM     diphenylp       Decision     Council D       On the info     control of	thyltryptamine (3-(2-aminopropyl)
CAS     Chemical       CI-MS     chemical       D2PM     diphenylp methanoly       Decision     Council D on the info control of	armaceutical ingredient
CI-MS     chemical i       D2PM     diphenylp methanol)       Decision     Council Do on the info control of	iperazine
D2PM     diphenylp       Decision     Council D       On the info       Control of	Abstracts Service
Decision Council D on the info control of	ionization mass spectrometry
on the info control of	rolinol (diphenyl(pyrrolidin-2-yl) )
DAD diode arra	ecision 2005/387/JHA of 10 May 2005 ormation exchange, risk assessment and new psychoactive substances
	y detector
ECHA European	Chemicals Agency
EDND European	Database on New Drugs
EI-MS electron ic	onization mass spectrometry
EMA European	Medicines Agency
EMCDDA European Addiction	Monitoring Centre for Drugs and Drug
ENU Europol na	ational units
ESI-MS/MS positive el	lectrospray tandem mass spectrometry
EUR Euro	
EWS early-warr	ning system (EMCDDA–Europol)
GBP British pou	unds
GC gas chrom	natography
GC-IRD gas chrom	natography-infrared detection
GC-MS gas chrom	
GHB gamma-hy	natography-mass spectrometry
H-NMR proton nuc	natography-mass spectrometry ydroxybutyrate
IC <sub>50</sub> concentra	

Abbreviations	
ICD	International Classification of Diseases (WHO)
IUPAC	International Union of Pure and Applied Chemistry
K <sub>i</sub>	dissociation constant of the enzyme-inhibitor complex
K <sub>m</sub>	Kinetic constant of Michaelis-Menten
LC	liquid chromatography
LD <sub>50</sub>	median lethal dose
MAO	monoamine oxidase
MAO-A	monoamine oxidase, isoenzyme A
MAO-B	monoamine oxidase, isoenzyme B
MDA	3,4-methylenedioxyamphetamine
MDAI	5,6-methylenedioxy-2-aminoindane
MDMA	3,4-methylenedioxymethylamphetamine
MPA	methylthienylpropamine
MRM	multiple reaction monitoring
MS	mass spectrometry
NFP	national focal point of the Reitox network
NMR	nuclear magnetic resonance spectroscopy
NMT	<i>N</i> -methyltryptamine
NPIS	National Poisons Information Service
рН	negative logarithm of the concentration of hydronium ions in a solution
PMMA	para-methoxymethamphetamine
REACH	Regulation on Registration, Evaluation, Authorisation and Restriction of Chemicals
RP-HPLC-DAD	reverse phase high-performance liquid chromatography coupled to diode array detector
SSRI	selective serotonin reuptake inhibitor
THC	tetrahydrocannabinol
TLC	thin layer chromatography
UN	United Nations
UPLC-TOF-MS	ultra-performance liquid chromatography coupled to time-of-flight mass spectrometry
V <sub>max</sub>	maximum velocity
WHO	World Health Organization
α-PVP	alpha-pyrrolidinovalerophenone

## Participants of the risk assessment meeting, 11 April 2013

#### Scientific Committee members

- Dr Marina Davoli, Department of Epidemiology, ASL RM E, Rome, Chairperson of the Scientific Committee
- **Prof. Dr Gerhard Bühringer**, Addiction Research Unit, Department of Clinical Psychology and Psychotherapy, Technische Universität Dresden, Institut für Therapieforschung (IFT), Munich, Vice-Chair of the Scientific Committee
- Prof. Dr Irmgard Eisenbach-Stangl, European Centre for Social Welfare Policy and Research, Vienna
- Prof. Dr Björn Hibell, Swedish Council for Information on Alcohol and other Drugs, Stockholm
- Dr Matthew Hickman, Department of Social Medicine, University of Bristol
- Prof. Dr Dirk J. Korf, Universiteit of Amsterdam, Lae Faculty, Bonger Institute of Criminology, Amsterdam
- Prof. Dr Krzysztof Krajewski, Department of Criminology, Jagiellonian University, Kraków
- Dr Fernando Rodriguez de Fonseca, Fundación IMABIS, Hospital Carlos Haya, Málaga
- Prof. Dr Brice De Ruyver, Department of Criminal Law and Criminology, Faculty of Law, Universiteit Gent
- Dr Jean-Pol Tassin, Collège de France, Unité CNRS, Génétique, Physiologie et Comportements, Paris
- Prof. Dr Richard Velleman, Mental Health Research and Development Unit, University of Bath

### Advisers to the Scientific Committee

- Prof. Desmond Corrigan, The School of Pharmacy and Pharmaceutical Sciences, Trinity College Dublin
- Dr Simon Elliott, (ROAR) Forensics Ltd, Worcestershire
- Dr István Ujváry, Budapest University of Technology and Economics

### Representatives of the institutions

European Commission

Mauro Gagliardi, Anti-Drugs Policy Unit, European Commission, Brussels

European Medicines Agency (EMA)

Milton Bonelli, Scientific Support and Projects, Human Medicines Special Areas, EMA, London

#### Europol

Daniel Dudek, Project SYNERGY, Europol, The Hague

#### EMCDDA

- Paul Griffiths, Scientific Director, EMCDDA
- **Roumen Sedefov,** Head of unit, Supply reduction and new trends unit, EMCDDA

Invited external experts

Dr Simon Brandt, Liverpool John Moores University, Liverpool

**EMCDDA** staff present

- Ana Gallegos, Scientific analyst, Action on new drugs, Supply reduction and new trends unit
- Anabela Almeida, Project assistant, Action on new drugs, Supply reduction and new trends unit
- Andrew Cunningham, Scientific analyst, Supply reduction and new trends unit
- Michael Evans-Brown, Scientific analyst, Supply reduction and new trends unit

### **Recommended citation:**

European Monitoring Centre for Drugs and Drug Addiction (2014), *Report on the risk assessment of 5-(2-aminopropyl)indole in the framework of the Council Decision on new psychoactive substances*, Risk Assessments, Publications Office of the European Union, Luxembourg.

### About the EMCDDA

The European Monitoring Centre for Drugs and Drug Addiction is the hub of drug-related information in Europe. Its mission is to provide the European Union and its Member States with 'factual, objective, reliable and comparable information' on drugs and drug addiction and their consequences. Established in 1993, it opened its doors in Lisbon in 1995, and is one of the European Union's decentralised agencies. The Centre offers policymakers the evidence base they need for drawing up drug laws and strategies. It also helps professionals and researchers pinpoint best practice and new areas for analysis.

Related publications and websites

### EMCDDA

European Drug Report 2013 Risk assessment of new psychoactive substances — operating guidelines, 2010

### **EMCDDA** and Europol

- EMCDDA–Europol 2012 Annual Report on the implementation of Council Decision 2005/387/JHA (New drugs in Europe, 2012)
- EMCDDA–Europol Joint Report on a new psychoactive substance: 5-(2-aminopropyl) indole, 2013

EMCDDA Action on new drugs website: www.emcdda.europa.eu/drug-situation/newdrugs

These and all other EMCDDA publications are available from www.emcdda.europa.eu/publications

**Legal notice:** The contents of this publication do not necessarily reflect the official opinions of the EMCDDA's partners, the EU Member States or any institution or agency of the European Union. More information on the European Union is available on the Internet (europa.eu).

Luxembourg: Publications Office of the European Union doi: 10.2810/21296 ISBN 978-92-9168-672-8

© European Monitoring Centre for Drugs and Drug Addiction, 2014 Reproduction is authorised provided the source is acknowledged.

This publication is only available in electronic format.

EMCDDA, Praça Europa 1, Cais do Sodré, 1249-289 Lisbon, Portugal Tel. (351) 211 21 02 00 info@emcdda.europa.eu emcdda.europa.eu twitter.com/emcdda facebook.com/emcdda



